

Rent Calculation Guide

2 An

Housing Provider Kit

RENT CALCULATION GUIDE

RENT CALCULATION HELP DESK	1
CHAPTER 1 OVERVIEW	1.1
Introduction	1.1
BC Rent Scale	1.2
Relationships	1.2
Tenant Rent Contribution	1.3
Required Forms	1.3
When to Calculate Tenant Rent Contributions	1.4
Review Process	1.7
Housing Provider Responsibilities	1.7
Resident Responsibilities	1.9
BC Housing Responsibilities	1.9
Rent Calculation Process Overview	1.11
CHAPTER 2 TENANT RENT CONTRIBUTION	2.1
Introduction	2.1
Determining Household Composition	2.2
Family Groups and Dependents	2.2
Age of Resident	2.4
Proof of Student Status	2.4
Co-Parenting Arrangements	2.5
Change in Household Composition	2.5
Caregivers for Disabled Residents	2.7
Determining Income Sources and Amounts	2.7
Important Considerations	2.8
Income Assistance	2.0
Regular Employment Income	2.11
Self-Employment Income	2.14
Employment Insurance Income	2.16
Seasonal or Fluctuating Employment	2.18
Child Support Income	2.10
Pension Income	2.21
Family and Other Support	2.23
/ · · · · · · · · · · · · · · · · · · ·	

Rental Income	2.23	
Other Income Sources	2.23	
No Income or Minimal Income	2.24	
Income from Assets	2.24	
Asset Disposal	2.27	
Calculating Tenant Rent Contribution	2.28	
CHAPTER 3 ONLINE RENT CALCULATION	3.1	
CHAPTER 4 VERIFICATION AUDIT	4.1	
Audit Selection	4.1	
CHAPTER 5 WHEN ELIGIBILITY FOR SUBSIDY ENDS	5.1	
Residential Tenancy Act	5.1	
Housing Co-ops	5.1	
Over-housed	5.2	
When Income Exceeds the Housing Income Limits	5.2	
CHAPTER 6 FREQUENTLY ASKED QUESTIONS	6.1	
GLOSSARY	G.1	
APPENDIX	APP.A	
A. Online Links	App.A	
B. Flat and Minimum Rent Tables	App.B	
C. Imputed Rate of Return	App.C	
D. Monthly Heat Allowance Rates	App.D	
E. Income Sources	App.E	
F. Asset Types	App.F	
G. Rent Form	App.G	
H. Case Studies – Determining the		
Tenant Rent Contribution	App.H	

ł

For rent calculation questions, please contact:

Applicant Services – Rent Calculation Help Desk

100 – 4555 Kingsway Burnaby, BC V5H 4V8

Phone: 604-439-4167 | Toll free: 1-800-257-7756, local 4167 Email: rentdesk@bchousing.org

Hours of Operation

8:30 am to 4:30 pm

Monday – Friday (Excluding statutory holidays)

For questions regarding your operating budget or the operation of your development, please contact your Non-Profit Portfolio Manager (NPPM).



Introduction

This guide helps housing providers calculate the Tenant Rent Contribution (TRC) for residents living in subsidized 'rent-geared-to-income' (RGI) units (including co-op members paying housing charges geared to income).

The TRC is the amount an RGI resident contributes towards rent whether they are living in non-profit housing, a housing co-operative, or housing managed by BC Housing.

This guide will help:

- Non-profit society staff and volunteers responsible for calculating rent contributions for residents in RGI units
- Co-op members or management staff responsible for calculating housing charges for residents in units where the housing charge is based on income
- BC Housing staff responsible for calculating rent contributions for residents in RGI developments managed by BC Housing and portable rent supplement units in the private market

For convenience:

- > "Resident" refers to people living in each type of housing
- > "Rent" refers to the rent or housing charge residents pay in any rental accommodation
- > "Housing provider" includes all providers of subsidized housing

This guide *does not* apply to:

- > Units with a fixed rent on the door
- > Units where residents pay market rent
- Residents receiving subsidy from the Shelter Aid for Elderly Residents (SAFER) program or the Rental Assistance Program
- > Residents in assisted living developments funded by the Independent Living BC (ILBC) program
- > Rent supplements funded by the Homeless Outreach Program (HOP)
- > Tenant Service Rent Supplement Programs (TSRSP)
- > Units under the federal rent scale



All websites listed in this guide are included in the appendix, with additional websites of interest.

RENT CALCULATION GUIDE >> CHAPTER 1: OVERVIEW

BC Rent Scale

The BC Rent Scale ensures that TRCs are calculated consistently for all households in RGI units, and lists what income and assets to include in the rent calculation.

The BC Rent Scale forms part of your operating agreement. If you are unsure whether the BC Rent Scale and rent calculation process outlined in this guide apply to you, refer to your operating agreement or contact your BC Housing Non-Profit Portfolio Manager.

Relationships

1) Residents in Non-Profit or Co-op Housing

Residents living in housing managed by non-profit societies or housing co-ops submit the **Application for Rent Subsidy** form and Tenant Rent Contribution directly to the housing provider, and BC Housing pays the rent subsidy to the provider.

While the **Application for Rent Subsidy Form** creates a legal relationship between the resident and BC Housing, it is not a landlord and tenant relationship. The resident's primary relationship is with their housing provider as landlord; you are responsible for addressing any resident concerns regarding rent calculation. If necessary, you may contact BC Housing on behalf of the resident.

2) Residents in Directly Managed BC Housing Buildings

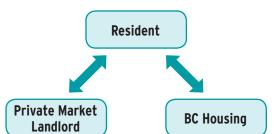
Residents in these buildings submit the **Declaration** of **Income and Assets** form directly to BC Housing, and contact BC Housing with questions about rent calculation.

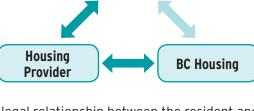
3) Portable Rent Supplements in Private Market Units

BC Housing provides a limited number of rent supplements to residents in private market units. Generally, BC Housing has no relationship with the landlord. Instead, the resident enters into a tenancy agreement with the private market landlord, which is governed by the Residential Tenancy Act (RTA).

BC Housing enters into an agreement with the resident to provide a rent supplement to help pay the market rent. Usually BC Housing pays the rent supplement to the resident, who is responsible for paying the full market rent to the landlord. However, BC Housing may arrange to pay the rent supplement directly to the landlord in certain cases, and the resident is responsible for paying the landlord the balance (their TRC).







Resident

Tenant Rent Contribution

The TRC is not the actual market or economic rent for the unit, but is based on:

1) Household Composition – The number of people living in the unit and their relationship to each other. TRC is not based on the number of bedrooms in the unit.

2) Income Sources and Amount – The gross household income of all adults age 19 or older.

Subsidy Payments

Economic rent is the overall operating cost for each RGI unit. When a resident's TRC is less than the economic rent, BC Housing will provide a subsidy to make up the difference between the TRC and the operating cost for that unit.

BC Housing will adjust the subsidy payment as residents move in and out, or experience a change in TRC (as outlined in your operating agreement). Housing providers need to advise BC Housing whenever you calculate a TRC to ensure we pay the correct subsidy for the unit.

Section 43 of the Residential Tenancy Act governing rent increases does not apply when calculating a TRC. Consequently, if a resident's income or household composition changes, the TRC may increase beyond the annual limit prescribed by the Residential Tenancy Branch for traditional market tenancies. While all residents should be given as much notice as possible of any rent increase, 90 days' notice is not required for rent increases among residents paying RGI.

Required Forms

1) Non-Profit and Co-op Housing Providers

Application for Rent Subsidy (Rent Form) – Gathers relevant information from RGI households on family composition and total household income and assets. This information is used to determine eligibility for a rent subsidy and to calculate the TRC.

Notification of Tenancy/Membership Change (Change Form) – Summarizes the reasons why Rent Forms are being submitted, provides the date any units are being vacated, and includes the effective date for each change.

BC Housing sends these forms to housing providers each year with the Annual Review package. If additional forms are required, please contact the Rent Calculation Help Desk.

Online Rent Calculation

Housing providers using online rent calculation can download pre-populated Rent Forms, eliminating the need for the **Notification of Tenancy/Membership Change** form. See Chapter 3 – Online Rent Calculation for more information.

2) BC Housing

Directly Managed Developments

Declaration of Income and Assets (Rent Form) - Gathers the same information as the **Application for Rent Subsidy** form.

Private Market Rent Supplements

Application for Rent Subsidy Form (Rent Form).

Rent Form

For the purpose of rent calculation, Rent Form refers to both the Application for Rent Subsidy and the Declaration of Income and Assets.

BC Housing is committed to ensuring all residents can access our forms. For example, visually impaired residents can receive an electronic version of the form to use with a screen-reading program. Please contact the Rent Calculation Help Desk if someone requires an electronic form.

When to Calculate Tenant Rent Contributions

Housing providers have to calculate a TRC in each of the following situations:

1) New Residents – Calculate the TRC and submit the Rent Form to BC Housing each time a new household moves into a subsidized unit.

2) Transfers – The amount of subsidy is tied to the resident living in a unit. If a resident moves to a different RGI unit, complete and submit a new Rent Form to BC Housing to tie the resident to the new unit and calculate the new subsidy.

3) Change in Income – Residents can apply to have their TRC reduced if they experience a permanent reduction in their income (e.g., in wage or hours worked). It is the resident's responsibility to inform the housing provider if their income has permanently decreased. The recalculated TRC will take effect on the first of the month following when the change occurred or the first of the month following when the resident advised of the change, whichever is later.

Before the TRC can be recalculated, the resident must provide proof of all current income sources and amounts. If proof is not provided at the time that the resident advises of the change of circumstances please explain that a recalculation cannot be completed without proof. It is recommended that the provider provide the resident with a reasonable timeframe in which to produce the proof (a maximum of 30 days is recommended).

If proof is not received within the specified timeframe, the housing provider should notify the applicant, preferably in writing, that the deadline has passed. The letter should clearly outline the information that is outstanding and include an additional period for the information to be received (e.g., 2 weeks or another 30 days). As it is the resident's responsibility to provide information in a timely manner, the letter can advise that if the information is not received before the deadline no retroactive adjustment can be made and any subsequent recalculation of the TRC would be effective the first of the month following when proof is provided. The letter should also include information on who the resident should contact if they have any questions or if they require an extension due to extenuating circumstances.

A retroactive adjustment is not usually made if a resident is late in advising of a decrease in income or has not provided proof of the reduced income in a timely manner. However, exceptions can be made where there are mitigating circumstances that resulted in the resident being unable to notify or provide the information in a timely manner (e.g., the resident was hospitalized). If a retroactive adjustment is justified, include the reason on the Rent Form.

No minimum decrease is required: an adjustment to the TRC can be made for any permanent reduction in income. However, an adjustment to the TRC is not processed for a temporary decrease in income such as:

- > A temporary reduction in hours
- > Sick time
- > Vacations
- > A strike or lock-out during a labour dispute

Strike or lock-out

While no reduction in the TRC should be processed due to a temporary reduction of income during a labour dispute, the housing provider may elect to allow the resident to pay a reduced amount, permitting the household to accumulate arrears. The resident will need to enter into a repayment agreement with the provider to clear the arrears once the labour dispute is over.

A retroactive adjustment is not usually made if a resident is late in providing proof of a decrease in income. However, exceptions can be made in circumstances where the resident was unable to notify the housing provider in a timely manner (e.g., the resident was hospitalized). If a retroactive adjustment is justified, include the reason on the Rent Form.

Required documentation for acceptable proof will vary based on individual circumstances, and may include, but is not limited to:

- > Three consecutive pay stubs that indicate a permanent decrease in income
- > A letter from the employer stating a permanent reduction in income, including the effective date
- > A copy of the **Record of Employment** indicating a job has ended

Increase in Income

If a resident receives an increase in income between Annual Reviews, the TRC is usually not adjusted until the next scheduled review.

4) Change in Household Composition – It is the resident's responsibility to advise you when an occupant moves into or leaves the unit. If someone 19 or older joins or leaves the household, the resident must complete a new Rent Form and submit proof of current income for all household members. If a child under 19 joins or leaves the household, a new Rent Form is not required; unless the change results in a decrease in household income, no TRC adjustment is needed.

5) Short Term Review – Rent calculation reviews are required for shorter periods than usual – three or six months, for example – when:

> A change in income is expected or an income source is temporary in nature (e.g., currently in receipt of Employment Insurance (EI) or Worker's Compensation)

- The resident is unable to provide all required documents (e.g., waiting for confirmation of student status)
- The resident declares no income (the housing provider may elect to set a short-term review if a resident declares very little income)

When a short-term review is due to be completed, the resident has to submit a new Rent Form and provide updated proof of income for all household members to determine if they remain eligible for subsidy. Ideally, the new Rent Form should be completed no more than a month before the short-term review period ends.

6) Annual Review – Once a year, residents who receive rent subsidies must declare their current income and household composition to determine if they remain eligible for subsidy.

Non-profit and co-op housing developments: The Annual Review takes place at the same time for all RGI residents in the development, typically on the anniversary of the initial occupancy of the development.

Housing developments managed by BC Housing: The Annual Review typically occurs on the anniversary of the resident's move-in date.

When processing an Annual Review, compare proof of income and assets to the previous year's application. This may reveal discrepancies-for example, missed income from Canada Pension Plan (CPP), asset disposal, a significant increase in assets-or other trends such as seasonal El income.

Exceptions to Annual Review Requirements

Residents are not required to complete the Annual Review under the following circumstances:

New Residents — Residents who move into an RGI unit within three months of the Annual Review date. In this situation, include a photocopy of the original Rent Form and a notation with the Annual Review package.

Automatic Rent Calculations — BC Housing may set the TRC automatically for the coming year for residents with predictable incomes.

BC Housing will advise you if any residents in the development qualify for an automatic rent calculation for the coming year and the amount of their TRCs.

You are responsible for advising the resident of the TRC amount for the upcoming period and the effective date. Use this opportunity to have the resident verify their income source(s) and household composition have not changed.

If a resident with an automatic rent calculation has a change in income or household composition, they must complete a new Rent Form and provide proof of all income and assets.

Review Process

Housing Provider Responsibilities

1) Prepare the Rent Forms

Enter the name of the primary resident, unit number, building address, and BC Housing file number (block number or project reference number). See Appendix G for a sample Rent Form showing which sections to complete.

Online Rent Calculation

Users can download and print Rent Forms pre-populated with the resident's name and address. See Chapter 3 – Online Rent Calculation for more information.

2) Distribute Rent Forms to Residents

Send the Rent Form to each resident to complete. Some providers schedule times for residents to come to their office if they need help completing the Rent Form.

3) Review the Rent Form

When a resident returns the Rent Form, verify that:

- > All sections of the Rent Form are complete (see Appendix G for a sample)
- > The family composition is accurate to the best of your knowledge
- > Proof of income and assets has been provided for each household member age 19 or older
- Proof of full time enrollment in school has been provided for a household member age 19 or older who wishes to be considered a dependent for the rent calculation (see Proof of Student Status for more information)
- > Each household member 19 or older has signed the form

If any information is incomplete or missing, return the form to the resident to complete before calculating the TRC.

Cross reference information provided on the Rent Form with the income sources, assets, and household composition declared on the previous Rent Form to check for reasonableness:

- Are all income sources declared on the previous Rent Form declared on the current form?
- Has the resident been receiving EI benefits for an unusual period of time? If so, this might signify seasonal or fluctuating employment.

Note and consider any significant changes when calculating the new TRC.

4) Calculate the Tenant Rent Contribution

See Chapter 2 – Calculating Tenant Rent Contribution.

5) Complete the Forms

Rent Form – Complete the remaining sections of the Rent Form and sign the form verifying that proof of income and assets is on file. Refer to Appendix G for guidance.

Change Form – Complete a Change Form any time a resident moves in or out, transfers to a new unit, or has a change in income or family composition.

Important note: If the staff responsible for performing rent calculation lives in a subsidized unit, they cannot sign the Rent Form verifying their own income and assets. Another authorized staff or board member must review and sign the Rent Form; if no other staff or board member can do this task, submit the Rent Form to BC Housing along with proof of income and assets and an explanation of the situation.

6) Notify Resident of the Tenant Rent Contribution

Send a copy of the Rent Form to the resident, advising them of the new TRC and effective date.

7) Submit Rent Calculation to BC Housing

Forward two copies of each Rent Form to BC Housing, attached to the Change Form.

Online Rent Calculation

Users enter the information from the Rent Form directly into the system. See Chapter 3 – Online Rent Calculation for more information.

8) File the Rent Forms and Supporting Documents

Place a copy of the Rent Form in the resident's file with proof of income, assets and any other supporting documentation. (Refer to the Administration Guide for information on storing and maintaining records.)

Provincial Housing Program (HOMES BC) Developments and Index Linked Mortgage (ILM) Co-ops

In Provincial Housing Program (HOMES BC) developments, if an RGI resident's income increases enough to make them ineligible for a subsidy, the household can remain in the unit provided the designation is changed to non-RGI. This will change the overall number of RGI versus non-RGI units in the development. You can restore the overall mixture of unit types when the next non-RGI unit becomes vacant, by converting it to an RGI unit and renting it to a household requiring subsidy.

The ability to transfer households and their subsidy from one unit to another in ILM co-ops gives flexibility in selecting new members. For example, a household receiving a rent subsidy may wish to move into a different unit once it becomes available. If you permit the move, the subsidy can be transferred to the new unit along with the household. In other cases where a household may no longer require a subsidy, you can transfer the subsidy designation to a vacant market unit or to an existing market member who requires subsidy.

When calculating TRCs, ensure you advise BC Housing of any changes to subsidy or unit designation by submitting the required form (Homes BC Change of Unit Designation or ILM Co-op Request to Transfer Subsidy Designation). Online rent calculation users will advise BC Housing of these changes directly through the system.

Housing providers are responsible for ensuring the overall mixture of unit types satisfies the requirements of your operating agreement. See the Program Guide for more information on the transfer of PHP unit designations and ILM co-op subsidy transfers.

Resident Responsibilities

1) Complete the Rent Form

The resident completes the Rent Form, declaring income and assets for all household members age 19 years and older. All household members 19 years or older sign and date the form. Refer to the Rent Form in Appendix G for guidance. Residents should contact their housing provider for help completing the form.

2) Submit the Rent Form and Supporting Documentation

Residents in non-profit or co-op housing submit the completed Rent Form and supporting documentation to their housing provider.

Residents in BC Housing directly managed buildings, or receiving a private-market rent supplement, submit the completed Rent Form and supporting documentation directly to BC Housing. Proof of income and assets for all household members 19 years of age or older must be included with the form.

BC Housing Responsibilities

1) Send the Annual Review Package

BC Housing sends an Annual Review package to housing providers, directly managed residents, and residents receiving private market rent supplements three-and-a-half months before the Annual Review date.

Non-profit and co-op housing providers – BC Housing sends a supply of blank Rent Forms and a list of all residents along with the Annual Review package. The list identifies residents who are eligible for an automatic rent calculation.

Online Rent Calculation

Users are notified electronically that a rent review is due, and can print Rent Forms pre-populated with the resident's name and address.

BC Housing conducts random checks of data entered into this system.

See Chapter 3 – Online Rent Calculation for more information.

BC Housing directly managed residents and private-market rent supplements – BC Housing sends a blank Rent Form to each resident.

2) Review Submitted Rent Calculations

BC Housing reviews rent calculation information for completeness and:

- > Returns incomplete Rent Forms for completion before processing them
- > Enters completed Rent Forms into the system
- > Sends confirmation of the approved TRC to the housing provider or resident

3) Notify the Housing Provider of any Changes to the TRC

If BC Housing needs to change a TRC calculated by a housing provider, we will return one copy of the Rent Form showing the changes:

> Revisions resulting in a decrease to a TRC will be processed for the effective date on the Rent Form.

For example, in September BC Housing revises a rent calculation with an effective date of August 1st, resulting in a decrease to the TRC. Because the revision results in a lower TRC, the adjustment is retroactive to August 1st.

> Revisions resulting in an increase to a TRC will come into effect on the latter of the:

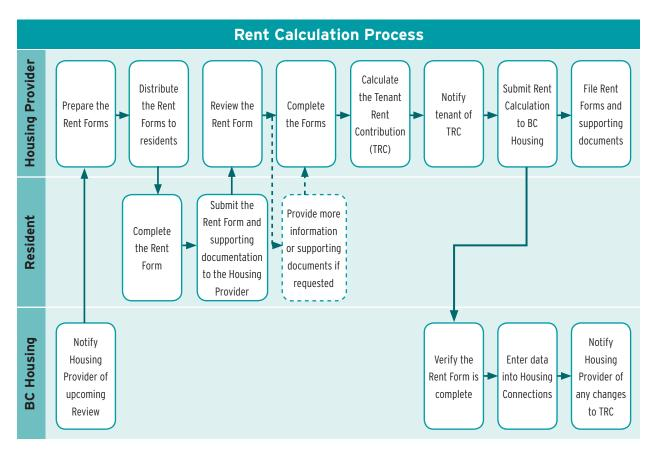
- Effective date on the Rent Form, or
- First of the month following the revision, provided the resident receives at least two weeks' notice

For example, in September BC Housing revises a rent calculation with an effective date of August 1st, resulting in an increase to the TRC:

- If the revision is made between September 1st and 15th, the revised TRC will come in to effect on October 1st
- If the revision is made between September 16th and 30th, the revised TRC will come in to effect on November 1st

This process gives the provider time to notify the resident of the revision without creating undue hardship by putting them into arrears.

Rent Calculation Process Overview

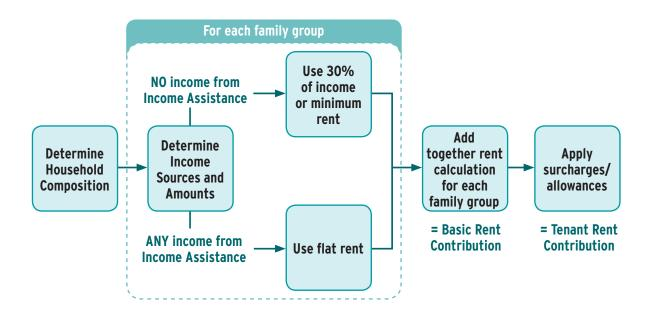




Introduction

Housing providers need to follow three steps to determine the Tenant Rent Contribution:

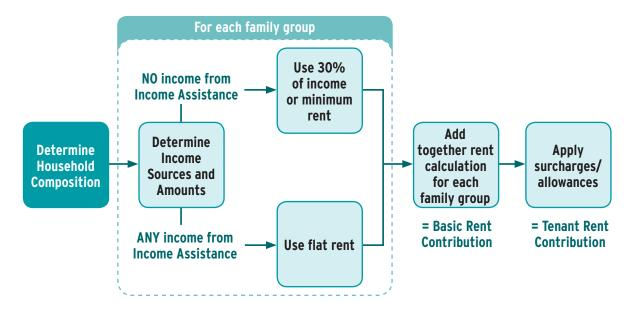
- 1) Determine household composition
- 2) Determine income sources and amounts
- 3) Calculate the Tenant Rent Contribution



Determining Household Composition

The primary resident is the person who signed the tenancy agreement and is listed as the tenant on the Rent Form. Anyone living in the unit who is not a spouse or dependent of the primary resident is considered a separate family group and requires a separate rent calculation.

If you encounter a situation that is not covered by this section, please contact the Rent Calculation Help Desk for assistance.



Family Groups and Dependents

Review household composition to determine if there is more than one family group in the unit using the following criteria:

1) Family Group Member - A married or common-law spouse (of any gender)

2) Dependent – A dependent for the purposes of rent calculation is:

- A child, stepchild, adopted child, or legal ward under age 19, or
- A child over the age of 19 who has provided proof of attending school full time, and
- Is unmarried or not in a common-law relationship

Examples of Family Groups

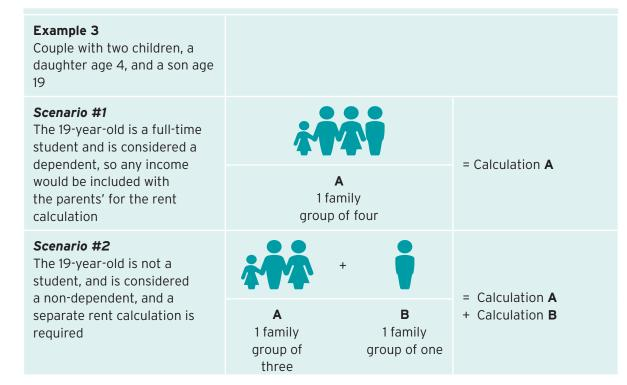
Household Members	Family Groups	Family groups in the unit
A single resident	Ť	1 family group of one
A mother with a child	41	1 family group of two
A mother with a child and the mother's 32-year-old brother	Åi + i	1 family group of two <i>and</i> 1 family group of one
A couple (married or common-law)	11	1 family group of two
A couple (married or common-law), the wife's 18-year-old niece and the niece's two-year-old daughter*	+	1 family group of two <i>and</i> 1 family group of two

* Although the niece is under 19, she is considered a separate family group because she has a dependent of her own.

Complete a rent calculation for each family group and add them together to determine the Basic Rent Contribution for the unit.

Examples of Rent Calculation for Households with Multiple Family Groups

Household Members	Famil	y Groups	Basic Rent Contribution
Example 1 Mother with three children, ages 15, 16, and 17, and their grandmother	iiii	+	= Calculation A
Grandmother is not a dependent, and requires a separate rent calculation	A 1 family group of four	B 1 family group of one	+ Calculation B
Example 2 Mother with two children, ages 10 and 14, and 18-year- old niece with one-year-old	V	+	
child Because the niece has a dependent of her own, she and her child are considered a separate family group and require a separate rent calculation	A 1 family group of three	B 1 family group of two	Calculation A+ Calculation B



Age of Resident

When determining the age of a resident or household member, use their age on the effective date of the rent calculation.

Proof of Student Status

For a child **age 19 to 24** to be considered a dependent, they must provide proof of full-time attendance at an educational institution. To qualify as full-time, a student must be:

- > Registered for a minimum of nine units of study, equaling a minimum of nine hours per week
- > The program of study must have a minimum duration of six months in a twelve-month period

If you need help determining whether a household member qualifies as a full-time, dependent student, contact the Rent Calculation Help Desk.

NOTE: Effective April 1, 2018 - Update to the treatment of students when calculating TRC.

- Only children age 19 to 24 who are full time students are considered a dependent for rent calculation purposes and no longer need to declare income and assets. Prior to April 1, 2018 there was no age limit for an child to be considered a dependent due to student status.
- Adult children age 25 or older who are full-time students are now considered their own family group. They must declare all income and assets and a separate rent calculation will be completed.

If the primary resident or their spouse is a student, proof of student status is not required as being a student will not affect how the rent is calculated.

Required Documentation:

A class schedule indicating the educational institution, student's name, course name, and duration of courses, or a completed Student Verification Form. If a student is unable to provide proof of enrollment during the summer months, a verbal declaration is acceptable, but the rent calculation will be subject to a short-term review.

If proof of enrolment is not provided by mid-September, the TRC must be recalculated for the household, with the student as a separate family group. In this case, the student will be charged 30 per cent of income, subject to the Minimum Rent, beginning October 1st.

Examples of Student Status

Household Members	Family Groups		Proof of Student Status
A couple with a 20-year- old son who is <i>not</i> a	+	ţ	n/a
full-time student	A 1 family group of two	B 1 family group of one	17 a
A couple with a 20-year- old son who <i>is</i> a full-time	Required		Required
student A 1 family group of three			
A single mother who is a full-time student, with two children ages 7 and	Not requ		Not required
10	A 1 family group	o of three	

Co-Parenting Arrangements

A child who resides with his/her parent(s) a minimum of 40 per cent of the time qualifies as a permanent member of the household, and the TRC is calculated as if the child is in the unit full-time. A child who lives in the unit less than 40 per cent of the time is not included in the rent calculation.

Change in Household Composition

Residents are required to advise the housing provider immediately, if someone who does not meet the definition of a spouse or dependent joins or leaves the household. Always re-calculate the TRC when anyone 19 years of age or older joins or leaves the household.

Generally, no adjustment is required if a dependent joins or leaves the household, unless the change results in a decrease in household income. However, it is good practice to require residents to notify you of any change in household composition for your records.

Examples of Change in Household Composition

Household Members	Family Groups	Basic Rent Contribution
A couple with a 21-year-old child who is <i>not</i> a full-time	+	= Calculation A
student	AB1 family1 family groupgroup of twoof one	+ Calculation B
Child moves out	**	= Calculation A
	A 1 family group of two	

In this scenario, the rent calculation has changed and the household income may have changed as well, if the child had income. Because a person 19 years or older moved out of the unit, the resident is required to report a change in family composition.

Scenario 2

Scenario 1

Household Members	Family Groups	Basic Rent Contribution	
A couple		= Calculation A	
	A 1 family group of two		
The couple's 21-year-old child who <i>is</i> a student	†††	= Calculation A	
moves in	A 1 family group of three		

In this scenario, the household income may have changed if the student has employment income. Because a person 19 years or older moved into the unit, the resident is required to report a change in family composition.

RENT CALCULATION GUIDE » CHAPTER 2: TENANT RENT CONTRIBUTION

Caregivers for Disabled Residents

Some disabled residents require a live-in caregiver to provide care throughout the night. Caregivers are not required to contribute toward the rent if the resident has:

- > A series of different overnight caregivers, none of whom live in the unit full-time
- One caregiver whose primary residence is the RGI unit and whose sole source of income comes from working as a caregiver for the resident

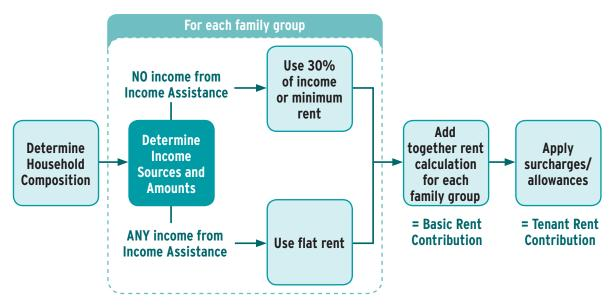
However, a live-in caregiver who is employed elsewhere during the day is required to contribute to the rent. In this case, calculate their portion of the TRC based on any income from other employment; income earned while acting as the caregiver to the resident is exempt, as are any of the caregiver's assets.

Written verification of the need for a live-in caregiver is required from a qualified professional: a doctor, nurse, home care worker, social worker, or occupational therapist. If the resident has submitted verification from another type of professional, please obtain approval from BC Housing.

Determining Income Sources and Amounts

Determine gross monthly income from all sources for each household member 19 years of age and older. See Appendix E – Income Sources for a list of what to include and exclude when calculating gross monthly income.

The TRC is always based on **gross monthly income**, never net income. Net income is the amount of pay after deductions like taxes, Canadian Pension Plan and Employment Insurance premiums, taxable benefits, and garnished wages.



When determining income, it is good practice to check the previous Rent Form to compare all declared income sources. If any income sources declared previously are not on the current Rent Form, confirm with the resident the income from that source has ended.

For example, if the resident previously declared CPP, but it is not listed on the current Rent Form, the resident likely forgot to include the CPP. Or if the resident declared employment income last year and has not listed any income this year, ask if they have applied for Employment Insurance.

Important Considerations

1) Documentation

Proof of income should be no more than three months old. If a resident has seasonal, fluctuating, or self-employment income, use the most recent **Income Tax Return** (ITR) and **Notice of Assessment** (NOA). If the proof of income appears incomplete or invalid, take steps to verify the information.

Pay Stubs

For employment income, pay stubs are generally the best proof of income as they provide the gross income, number of hours worked, and taxable benefits.

Bank Statements

Bank statements are typically used to determine assets. Bank Statements are not generally acceptable as the only proof of income, as they usually show the net income deposit and not the gross amount.

However, reviewing bank statements is an important tool in verifying that there are no undisclosed assets or sources of income, such as support¹, foreign pension, foreign income, employment, self employment, gratuities, investment, rental, etc.

Note: Identifying issues early reduces the risk of potential underpayment of resident rent contributions and overpayment of subsidy, which would result in a debt needing to be repaid by the resident.

Required Documentation:

All household members 19 years of age and older, including students, must provide proof of assets each time a Rent Form is completed. For new residents, obtain at least three consecutive months of current bank statements for each account.

For subsequent annual reviews or midyear adjustments, statements from all accounts covering a minimum of one month are acceptable. If there are significant discrepancies or changes from the last asset declaration or if there are unexplained deposits, additional statements may need to be requested.

Downloaded online bank statements must clearly indicate the account number, name on the account, and all transactions. The URL should also be on the page to indicate the statement is from the original source. Exports of bank statements to software are not acceptable.

In some circumstances it is acceptable for the resident to black out the names of merchants on the bank statements for privacy reasons. However, residents cannot black out any information for the following transactions:

- > Deposits
- > Cash withdrawals
- > Transfers

Blacked out bank transactions cannot be accepted in the following circumstances:

Resident has declared they have no income or minimum income. For more information on no income or minimal income (see No Income or Minimal Income).

RENT CALCULATION GUIDE » CHAPTER 2: TENANT RENT CONTRIBUTION

¹ Support includes, but not limited to child, alimony, family, friends, church, etc.

- If there are unexplained transactions or inconsistencies discovered during the review of bank statements.
- > Resident is self employed.
- > Resident is subject to a Verification Audit.

Tips for reviewing:

To ensure the household has declared and submitted proof of all assets and declared all income sources, when reviewing bank statements check for the following:

- > Is the name on the bank account the same as the resident(s)?
- > Is the address on the statement the same as the subsidized unit?
- > Are there any unexplained transactions²?
- > Are declared income sources accounted for in the bank statements provided?
- Are applicable government credits (Child tax credit, Universal Child Care Benefit, GST refunds, etc), showing in the statement provided? While these incomes are exempt from rent calculation, the absence of them may indicate undisclosed accounts.
- > Does the cash flow into the account reflect the income declared?
- > Are monthly living expenses being paid from the account(s)? Such as:
 - Rent;
 - Groceries;
 - Utilities (if applicable); and/or
 - Cash withdrawals.

If not, question how these expenses are being paid, as they may have another account or be using credit or cash.

If there are unexplained transactions or other inconsistencies, ask for an explanation and request additional information, such as additional bank statements, Income Tax Returns, and Notice of Assessments, to reconcile inconsistencies or verify the explanations provided.

If the resident claims they do not have a bank account ask:

- > How are they cashing GST/HST rebate cheque, Child Tax Benefit, etc.?
- > Are they using a cheque cashing service³ (e.g., Money Mart, Pay Day Loans)?
- > How are they paying rent?

Income Tax Return (ITR) and Notice of Assessment (NOA)

The ITR and NOA are not acceptable proof of income for regular employment. However, some housing providers have adopted a policy of asking residents to provide the most recent tax return before the TRC is calculated. This approach allows the housing provider to cross-reference information on the tax return to income declarations from previous years.

Under certain circumstances-such as someone with seasonal, fluctuating, or self-employment incomeit is acceptable to use the most recent ITR and NOA as proof of income, as the TRC will be based on the previous year's income.

 $[\]ensuremath{\mathsf{3}}$ Cheque cashing services can provide a record of their transaction history.

The **ITR** must always be accompanied by the **NOA**: the ITR provides the details and the NOA proves the Canada Revenue Agency accepted the ITR as submitted.

Letters

If accepting a letter as proof of income, the letter must contain the:

- Contact information for the person who signed the letter and, whenever possible, company letterhead should be used
- Signature of the person writing the letter
- Date the letter was signed
- Gross income, number of hours worked, taxable benefits, and frequency of pay

2) Gratuities

Residents working in the service industry (restaurant servers, taxi drivers, hair stylists, etc.) usually receive tips, which are included in gross monthly income. You can estimate the monthly income from tips by asking:

- How much do you make in tips on an average shift?
- How many shifts do you work per week?

Multiply the average tips per shift by the number of shifts per week and then multiply by 52. Divide this number by 12 to get an average monthly amount.

3) Frequency of Pay

You need to determine the frequency of pay for any source of income before you can calculate gross monthly income, as frequency affects the income calculation.

Example

Gross pay per period = \$300				
Frequency of pay:	Weekly	Bi-weekly	Semi-monthly	Monthly
Calculation:	\$300 x 52 pay periods ÷ 12 months	\$300 x 26 pay periods ÷ 12 months	\$300 x 24 pay periods ÷ 12 months	n/a
Gross monthly income:	= \$1,300	= \$650	= \$600	= \$300

If the paystub does not specify frequency of pay, the most accurate way to determine frequency is to use the Canadian Pension Plan Payroll Deduction Tables. These tables indicate the CPP contribution amount based on income and frequency of pay.

Compare the CPP deduction amount from the paystub to each of the tables. The table with an amount matching the deduction will show the frequency of pay. For assistance, please contact the Rent Calculation Help Desk.

To order a copy of the CPP Payroll Deduction Tables, visit the Canada Revenue Agency website.

4) Student Income

Effective April 1, 2018 adult children age 19 to 24 who are full time students are considered dependents and all income is exempt while they remain full-time students until the first calculation following their 25th birthday. When a child turns 25, even if they are still attending school, they are no longer considered a dependent and are required to declare all income with the exception of:

- Student loans (as they are repayable)
- Equalization payments, scholarships and grants

Training allowances are *not* exempt because they are not repayable.

For household member age 25 and older, calculate gross monthly income the same as you would for any other household member using directions in this guide.

As many students work temporary jobs or increased hours during school breaks, review the Seasonal or Flucuating Employment Income section to determine if using an average from last year's income tax return or year to date income might be appropriate.

Income Assistance

When *any* member of a family group receives Income Assistance, or top up from Income Assistance on other income sources, no income calculation is necessary. The rent contribution for the family group will be a Flat Rent based on family size.

There is an important exception to this rule for seasonally employed residents who also receive Income Assistance. See the Seasonal or Fluctuating Employment section for more information.

Required Documentation:

- A copy of the cheque stub indicating the Income Assistance rate, or
- Written verification from the Income Assistance office

Regular Employment Income

You can calculate gross monthly income for household members employed full or part-time using either year to date (YTD) income or a series of consecutive paystubs.

Important note: When calculating gross monthly income from regular employment, it is never acceptable to use the **Notice of Assessment** or **T4**s divided by twelve (12) months unless you are using a Seasonal or Fluctuating Employment Income Calculation.

Required Documentation:

- At least three most recent paystubs (more may be required if the resident indicates the three most recent are not typical), or
- Under certain circumstances, a letter from the employer declaring gross monthly income may be acceptable, if paystubs do not accurately reflect current income. The letter must clearly indicate the gross monthly income, include the employer's business address and contact information (letterhead is preferred), and be signed and dated. In this case, a calculation is not required to determine gross monthly income.

If a resident works overtime every week or receives a substantial annual bonus, include these amounts in the calculation and on the Rent Form.

1) Year to Date (YTD) Income

This is the most accurate method to calculate employment earnings, because it gives an average over time that takes into account any periods where income was high or low. Some employers include YTD income on each paystub.

Ensure you verify the employment start date before using this method. Generally, a verbal declaration is acceptable; however, written confirmation from the employer may be warranted if the start date is in the current calendar year. Record the employment start date on the Rent Form:

- 1) Record the YTD gross earnings from the paystub.
- 2) Deduct any overtime and vacation pay, unless received on a regular, ongoing basis (check the three most recent pay stubs to determine if this is the case).
- 3) Deduct any taxable benefits such as a uniform allowance, meal allowance or bus fare. If taxable benefits are paid each pay period, deduct the benefits after calculating the gross income per pay period. See Canada Revenue Agency Employers' Guide Taxable Benefits and Allowances for details.
- **4)** If the resident started employment in the current year, confirm the start date and record it on the Rent Form.
- 5) Calculate the number of pay periods from the beginning of the year or employment start date to the date on the paystub.
- 6) Divide the YTD income by the number of pay periods. This gives the average gross income per pay period.
- 7) Use the correct formula to determine gross monthly pay using Table 1 below.

Table 1 - Formulas to Determine Gross Monthly Pay

Paid weekly	Gross weekly pay x 52 pay periods ÷ 12
Paid bi-weekly	Gross bi-weekly pay x 26 pay periods ÷ 12
Paid semi-monthly	Gross semi-monthly pay x 2 pay periods
Paid monthly	Gross monthly pay

Example of Year to Date Income

A resident works full-time and submits a series of three consecutive pay stubs. The most recent paystub is dated May 26th and shows the YTD income. The paystub also shows a \$10.00 uniform allowance each pay period, as a taxable benefit. The employee is paid biweekly, and began work on February 5th of the current calendar year.

YTD earnings from pay stub	= \$7,458.26
Divide YTD earnings by number of pay periods (Feb 5 to May 26, bi-weekly pay)	÷8
Equals average gross income per pay period	= \$ 932.28
Deduct uniform allowance of \$10.00 per pay period	- 10.00
Adjusted average gross income per pay period	= \$922.28
Apply correct formula to calculate average gross monthly income:	
Multiply by frequency of pay	x 26
Equals annual income	= \$23,979.28
Divide by 12 months	÷ 12
Average gross monthly income	= \$1,998.27

2) Series of Consecutive Paystubs

This method takes the average income from at least three of the most recent consecutive paystubs to determine gross monthly income:

- 1) Record the gross pay from each paystub.
- 2) Deduct any overtime and vacation pay unless received on a regular, ongoing basis.
- Deduct any taxable benefits such as a uniform allowance, meal allowance or bus fare from each paystub. See Canada Revenue Agency Employers' Guide – Taxable Benefits and Allowances for details.
- **4)** Add the amount from each paystub together, after deductions for overtime, vacation and taxable benefits.
- 5) Divide the total by the number of paystubs to get the average gross income per pay period.
- 6) Use the correct formula to determine gross monthly pay (see Table 1- Formulas to Determine Gross Monthly Pay).

Example of Consecutive Pay Stubs

A resident who works part-time has provided five consecutive pay stubs, has not received any overtime, vacation pay or taxable benefits, and is paid semi-monthly.	
Total gross pay from all pay stubs	= \$4,115.00
Divide by total number of pay stubs	÷ 5
Equals average gross income per pay period	= \$823.00
Apply correct formula to calculate average gross monthly income:	
Multiply by frequency of pay	x 2
Average gross monthly income	= \$1,646.00

Self-Employment Income

The procedures below explain how to calculate gross monthly income for self-employed household members according to the type of business.

Important note: If the net income from self-employment is a negative amount (even after adding back wages, rent or capital cost allowance), record the self-employment income as \$0.00. Losses from self-employment cannot be used to reduce income from other sources.

1) Sole Proprietorship or Partnership

This type of self-employment may be referred to as "doing business as" a sole proprietorship or partnership. You can determine which type of ownership by looking at the **Statement of Business or Professional Activities** (T2125 of the **Personal Tax Return**) or financial statements. If the business is a sole proprietorship, the resident will have 100 per cent of the company earnings. If it is a partnership, the resident will have a percentage of the earnings (e.g., being a 50 per cent partner equals 50 per cent of the earnings).

Use the Business Income Calculation Worksheet to calculate the gross monthly income from these types of self-employment.

Required Documentation:

- T2125 Statement of Business or Professional Activities from the Personal Tax Return, and Notice of Assessment, or
- Financial statements if the business is in the first year of operation and a tax return has not yet been filed, as determined on a case by case basis

To calculate gross monthly income for a self-employed resident, use the net business income (line 9946 of the T2125 form) and add back the following expenses:

- Capital Cost Allowance (line 9936, prorated to the percentage of ownership)
- Management fees/salaries/wages paid to any household members (lines 8871 and 9060)
- Rent, if the business is being operated in the RGI unit (line 8910)
- Business-use-of-home expenses (line 9945)

Review each of the claimed expenses for reasonableness. Receipts or business bank account statements may be required to verify expenses. For example:

- Determine why expenses are rounded to the nearest dollar, if this occurs.
- If no or limited vehicle expenses are coming from personal account(s), determine the average weekly percentage of personal use of the business vehicle. Add this back to the income.
- If no or limited grocery purchases are coming from the personal account, ask whether personal grocery purchases are being expensed under meals and entertainment and/ or advertising for the business. Add back to the income any amount of declared grocery expenses you cannot link to the personal bank account(s).

2) Limited or Incorporated Company

If the business name is followed by Limited (Ltd.) or Incorporated (Inc.), the business is a separate legal entity required to submit a corporate tax return each year. The resident may receive income from the company in the form of dividends, management fees, salary and bonus, which will be reported on their personal **Income Tax Return**. As such, the company income is not the income of the resident who owns the company: the resident is paid as an employee of the company.

In addition to receiving employment income from the company, the resident will be a shareholder. As a result, the company value is considered an asset and income must be calculated from this asset (see Income from Assets).

Report personal income declared by the resident and income from the asset on the Rent Form.

Required documentation:

- Corporate Notice of Assessment, and
- T1178 General Index of Financial Information short form, and
- T2 Schedule 1, and
- T2 Corporate Tax Return, and
- T2 Schedule 50 Shareholder Information (if the resident owns less than 100 per cent of the company), or

• Financial statements if the business is in the first year of operation and a tax return has not yet been filed, as determined on a case by case basis

Calculate income from this type of self-employment using the same steps as Regular Employment Income. If the resident is unable to provide copies of cheque stubs, you can calculate average gross monthly income using the **Income Tax Return** and **Notice of Assessment** from the previous year. Use the **Business Income Calculation** Worksheet to calculate the value of the tenant's assets in the company.

If the resident and/or spouse are the only shareholders in the company, consider the retained earnings and/or shareholder loan as an asset when calculating the TRC. If there are other shareholders, identify the percentage of shares the resident and/or spouse hold, and include a proportionate amount of the retained earnings. Also check the corporate tax return to determine whether any portion of the shareholder loan belongs to another shareholder.

Employment Insurance Income

Calculate gross monthly income from Employment Insurance (EI) based on:

- 1) El as the sole source of income
- 2) El plus employment income
- **3)** A new application for EI

Any rent calculation involving El income is subject to a short-term review, usually six months or when El ceases, whichever is less.

Required Documentation:

- El payment stub showing gross weekly rate, or
- Letter from Service Canada stating the gross weekly rate, or
- Print out from a Service Canada online account stating the gross weekly rate (this must show the URL, date and time printed)

Housing providers must determine how long a resident has been receiving El. If someone declared El on the previous year's Rent Form, this may indicate seasonal or fluctuating employment. See Seasonal or Fluctuating Employment Income for more details.

1) El as the Sole Source of Income

El is considered the sole source of income if a resident has not received any other income during the calendar year.

- 1) Determine the gross weekly El rate.
- 2) Multiply the gross weekly rate by 52 (weeks), and divide by 12 (months) to calculate the gross monthly income.

Example of Employment Insurance

Gross weekly rate	= \$345
Multiply by 52 weeks	x 52
Equals total gross annual El income	= \$17,940
Divide by 12 months	÷ 12
Average gross monthly income	= \$1,495

2) El plus Employment Income

People receiving El can earn up to 25 per cent of their weekly rate without affecting their benefits. In this case, the payment stub will list "deductions for employment." Perform the following calculation only if the deduction is 25 per cent or greater and is shown on the El payment stub. Otherwise, perform separate calculations for El and regular employment income.

- Determine the gross weekly rate of EI from the payment stub or letter/print out from Service Canada.
- 2) Multiply the gross weekly rate by 125 per cent (regardless of per cent earned) to determine the maximum allowable weekly income from EI and employment.
- 3) Multiply this amount by 52 (weeks) to get the gross annual income.
- 4) Divide by 12 (months) to arrive at the gross monthly income.

Example of El plus Employment Income

Gross weekly rate	= \$345
Multiply by 125 per cent	x 125%
Maximum allowable weekly income	= \$431.25
Multiply by 52 weeks	x 52
Gross annual income	=\$22,425
Divide by 12 months	÷ 12
Gross monthly income	= \$1,868.75

3) New Application for El

A resident may have applied for Employment Insurance, but documentation showing the benefit rate is not yet available. In this case, you can calculate an estimated weekly EI rate based on the **Record of Employment** or a series of consecutive pay stubs from the resident's last employer.

When you use this method to estimate income for new EI applicants, you need to re-calculate gross monthly income once a resident receives the first EI cheque. If the EI payment is higher than estimated, adjust the TRC for the first of the month following the date the payment was received. If the EI payment is lower than estimated, adjust the TRC retroactively to the effective date of the first calculation.

Estimating El gross monthly income from a Record of Employment:

- 1) Determine the frequency of pay.
- 2) Determine how long the resident was employed at this job.
- **3)** Find the total insurable earnings.
- 4) Calculate the average gross pay per period using the following formulas:

Paid weekly	Total insurable earnings \div 27 (or number of weeks worked if fewer than 27)
Paid bi-weekly	Total insurable earnings ÷ 14 (or number of bi-weekly periods the resident worked if fewer than 14)
Paid semi-monthly	Total insurable earnings ÷ 13 (or number of semi-monthly periods the resident worked if fewer than 13)
Paid monthly	Total insurable earnings ÷ 7 (or number of months the resident worked if fewer than 7)

- Use the correct formula to determine gross monthly pay as outlined in Table 1 Formulas to Determine Gross Monthly Pay.
- 6) Multiply the gross monthly income by 55 per cent to get the estimated gross monthly income from EI.

Estimating gross monthly income from **paystubs**:

- 1) Follow the steps outlined under Regular Employment Income to determine gross monthly income.
- 2) Multiply the gross monthly income by 55 per cent to get the estimated gross monthly income from El.

El Waiting Period

Individuals who apply for EI typically encounter a waiting period of up to two weeks during which no income is received. No adjustment to the TRC is made because of this wait.

Seasonal or Fluctuating Employment Income

A person who has seasonal or fluctuating employment may work in an industry that offers employment for only a portion of the year. Examples include:

- > Employment in seasonal industries such as tourism, fishing, or forestry
- > Employees of a board of education (i.e., caretakers, teacher's aides)
- > On-call workers
- Commissioned salespeople whose income varies from one month to the next
- Employment in the construction industry where employees often have multiple employers during the year, periods with no income, or periods involving El

As a result, the employee's annual income may be a combination of regular employment income and Employment Insurance or Income Assistance.

You can eliminate the need for multiple adjustments to the TRC during the year by using either the previous year's **ITR** and **NOA** or year-to-date income for residents with seasonal/fluctuating employment:

- If the resident worked in the same seasonal/fluctuating employment situation the previous year, calculate average gross monthly income using the previous year's ITR and NOA
- If the resident started seasonal or fluctuating employment during the current calendar year, calculate average gross monthly income using year-to-date income

Required Documentation:

- ITR and NOA from Canada Revenue Agency for the most recent tax year, and proof of the number of months employed during the tax year (Record of Employment or letter from employer), or
- > A series of at least three consecutive pay stubs and proof of any income from EI/IA

1) Previous Year's ITR and NOA

Use this method when monthly income regularly changes, but results in approximately the same annual income:

- 1) Verify the number of months the resident was employed.
- If applicable, verify the number of months the resident received Employment Insurance or Income Assistance.
- **3)** Calculate the annual gross income from all sources, including employment income, Employment Insurance and Income Assistance.
- 4) Divide the amount by 12 months to get the average gross monthly income.

2) Year-to-Date Income

Use this method if a resident recently began working in seasonal or fluctuating employment, or if the previous year's ITR does not accurately reflect the current year's earnings:

- 1) Calculate the average gross monthly income from employment using the year-to-date method outlined in the Regular Employment Income section.
- 2) If the resident also received Employment Insurance, calculate the gross monthly income from EI using the EI plus Employment Income method, and add this amount to the gross monthly income from employment.

Example of Income Calculation for a Resident with Fluctuating Employment

The resident is employed in a new on-call position and the previous year's ITR does not accurately reflect current income. Consequently, the resident submitted three consecutive pay stubs. The most recent pay stub is dated May 26th and shows the YTD gross income. The resident is paid bi-weekly and commenced employment on February 5th of the current calendar year.

YTD gross earnings from pay stub	= \$6,500.00
Divide by number of pay periods (Feb 5 to May 26, bi-weekly pay)	÷8
Average gross income per pay period	= \$812.50
Apply correct formula to calculate average gross monthly income:	
Multiply by frequency of pay	x 26
Annual pay	= \$21,125.00
Divide by 12 months	÷ 12
Average gross monthly income	= \$ 1,760.42

Seasonally Employed Residents Receiving Income Assistance

Seasonally employed residents who also receive Income Assistance are not automatically charged the Flat Rent for Income Assistance recipients. First, calculate 30 per cent of gross monthly income for the family group for the period the resident received Income Assistance:

- If Income Assistance was received for more than six months, compare 30 per cent of income to the Flat Rent and charge the higher of the two
- If Income Assistance was received for less than six months, compare 30 per cent of income to the Minimum Rent and charge the higher of the two

Example of Income Calculation for a Seasonally Employed Resident

A seasonally employed resident worked for four months and collected Income Assistance for eight months. The resident's family group is six people, and no other family member earned income.

Employment income	= \$9,560.00
Income Assistance	+ \$7,586.00
Total income	= \$17,146.00
Divide by 12 months	÷ 12
Average gross monthly income	= \$1,428.83

In this scenario, 30 per cent of income is compared to the Flat Rent for the family size because Income Assistance was received for more than six months of the year, and the family group is charged the higher of the two amounts. See Calculating Tenant Rent Contribution.

Child Support Income

Effective April 1, 2018 - Child support income is exempted from inclusion in the calculation of TRC. Therefore, the information below should only be used to calculations with an effective date prior to April 1, 2018.

Child support is money a non-custodial parent pays to the parent with custody to help support their child. A child support order or agreement specifies how much one or both parents need to pay in child support. It may be a separate order or agreement, or may form part of a larger divorce order or separation agreement.

Prior to April 2018, child support is included as income.

Required Documentation:

- Confirmation of child/spousal support from the Family Maintenance Enforcement Program, or
- Court order, agreement or other legal documentation, or
- Three consecutive bank statements showing deposits, or
- If the resident is declaring child support on the tax return, the **Income Tax Return** and **Notice of Assessment** from the most recent tax year

It may not be possible for the resident to provide proof if child support is not court ordered and the parent paying child support is unwilling to provide documentation. In this case, a review of bank statements and a written declaration from the resident is acceptable.

The Family Maintenance Enforcement Program (FMEP) is available to anyone who needs assistance collecting child support.

Residents on Income Assistance while receiving child support are required to take part in FMEP and may remain on the program even if they no longer require Income Assistance. FMEP deposits are clearly marked on bank statements.

FMEP statements can be used as proof of child support income, and also to show there has been a reduction in the amount of child support or the payments/amounts are inconsistent.

If child support payments are sporadic or vary in amount from month to month, you can calculate a monthly average by adding the support payment amounts received over the past three to twelve months (use the maximum available) and dividing by the total number of months.

Example of Child Support Calculation

Child support payments are sporadic and vary in amount. A court order is not in place, and the applicant has provided three consecutive bank statements and a verbal declaration as proof of income.

Child support payments:	
Month 1	\$ 275
Month 2	\$ 0
Month 3	\$ 190
Total for all months:	= \$ 465
Divide by number of months:	÷3
Average monthly income:	= \$155

Make a note on the Rent Form if child support has ended, and obtain acceptable proof to keep on file.

Proof that child support has ended:

- An FMEP statement showing child support has ended, or
- Six months of bank statements showing no child support deposits and a self-declared letter stating child support benefits ended (which must be noted on the Rent Form), or
- Evidence that the child is no longer a dependent, or
- Evidence that the non-custodial parent is deceased

Pension Income

There are many types of pension income, including:

- Old Age Security (OAS), Guaranteed Income Supplement (GIS), Allowance, and Allowance for the Survivor (formerly Spousal Allowance)
- > Canada Pension Plan, including retirement, disability, orphans, widows, etc.
- > War Veterans Allowance (WVA) and Disability Allowance from War Veteran's Affairs Canada
- > Senior's Supplement
- > Private pension plans including Registered Retirement Income Funds (RRIF)
- > Foreign pensions

List all sources of pension income separately on the Rent Form.

1) Pensions from Canadian Sources

Public pension plans such as OAS, GIS and CPP will not usually have taxes deducted, but many private pension plans will. It is important to use the gross monthly pension income whenever possible.

Required Documentation:

- Current letter of entitlement from each pension provider. For public pensions, the applicant has to request a Pension Rate Letter from the federal government, showing all pension income including OAS, GIS and CPP, and submit this letter, or
- > Copy of the pension cheque or cheque stub showing the gross amount, or
- Copy of bank statements or bank book showing pension deposits. This is the least desirable form of proof, as it will show net amounts, and should only be accepted when other forms of proof do not exist due to the nature of the pension; for example, a private pension that does not provide cheque stubs or statements.

Follow the steps in the Regular Employment Income section to calculate the gross monthly income from pensions.

When a resident turns 65 and starts receiving pension income, a review of the TRC is not necessary unless income decreases.

2) Foreign Pensions

Required Documentation:

- > Previous year's Income Tax Return and Notice of Assessment, or
- > Rate letter from pension provider, or
- > Pension cheque or cheque stub, or
- > Bank statement showing deposits

If included in the previous year's **Income Tax Return**, the pension will already have been converted to Canadian dollars. Use the amount declared on line 115 of the **Income Tax Return** and divide by 12 to get the gross monthly income.

Convert pensions received in foreign currency to Canadian dollars using the Bank of Canada's exchange rates in order to calculate gross monthly income.

If the pension is paid out in one annual lump sum, use the Bank of Canada's 10-year currency converter and select the date that corresponds to the date of the deposit or cheque.

For pensions received throughout the year, use the average annual exchange rate (for the previous year) or most recent monthly exchange rate (for the current year). A list of monthly and annual average exchange rates is available from the Bank of Canada.

Because fluctuating exchange rates can impact the value of a foreign pension, you need to recalculate the current monthly income from the pension in Canadian dollars at each regularly scheduled review. A change in monthly income from a foreign pension due to a fluctuation in exchange rates does not warrant an additional adjustment to the TRC between scheduled reviews, unless it causes hardship. However, an adjustment can be made if the base rate of the pension changes.

Family and Other Support

All regular financial support from family, friends, community groups etc. must be included in the gross monthly income calculation, including any money given to students by family members.

Rental Income

If a resident owns residential or commercial property that generates rental income, include the higher of the following amounts in the income calculation:

- > An Imputed Income based on the value of the property, or
- > The actual rental income generated (Real Monthly Income)

See Income from Assets below for more information.

Other Income Sources

If a resident has a source of income not covered in any of these procedures, use the procedure that seems most suitable. If you are unsure how to proceed, please contact the Rent Calculation Help Desk for assistance.

No Income or Minimal Income

There are very few situations where a family group lives with no income or minimal income (less than what they would receive if on Income Assistance).

Residents who claim they have no income or minimal income:

- Are expected to maximize income from all available sources, including but not limited to Income Assistance and Employment Insurance; and
- > Will be charged the Flat Rent based on family size as if they are in receipt of income assistance, unless they can provide proof that they have applied for and are not eligible for other sources of income such as Income Assistance or Employment Insurance.

Required Documentation:

- > Proof the resident is not eligible for Income Assistance or Employment Insurance, as applicable.
- Income Tax Returns and Notice of Assessments for all members of the household 19 years of age and older, including students.
- Bank statements for all members of the household 19 and older, including students (see Important Considerations for tips on reviewing bank statements).

Ask residents the following questions:

- Does anyone in their household have seasonal or fluctuating employment? If they answer yes, see the Seasonal or Fluctuating Employment Income section for information on calculating the TRC from this type of employment.
- > Have they applied for Employment Insurance or Income Assistance?
- > How do they pay your day-to-day expenses?
- > How do they pay rent?
- > How do they buy groceries?
- > How do they pay for their vehicle? (if applicable)
- > When did they last have income? What was the source of income?

If the resident claims they do not have a bank account ask:

- > How are they cashing GST/HST rebate cheque, Child Tax Benefit, etc.?
- > Are they using a cheque cashing service⁴ (e.g., Money Mart, Pay Day Loans)?

If the family group still appears to have no income, charge the Minimum Rent based on the number of people in their family group, and set the TRC as short-term, to be reviewed within six months or less.

Income from Assets

Assets are possessions with the potential to earn income, either now or in the future. When a family group has assets worth more than \$10,000, include in gross income the greater of the:

- > Imputed Income earned on those assets, or
- Real Monthly Income generated by the assets

See Appendix F – Asset Types, for a list of included and excluded assets.

⁴ Cheque cashing services can provide a record of their transaction history.

Personal Belongings

Personal belongings such as furniture, jewelry, clothing or cars are not included as assets.

Required Documentation:

The proof required depends on the type of asset(s), but will often include:

- > Bank statements
- > Appraisal valuations (foreign property, etc.)
- > Income Tax Return and Notice of Assessment
- > Investment statements
- > BC Property Assessment
- > Mortgage statements

Imputed Income from Assets

Use the imputed rate of return to calculate an Imputed Income from all household assets, less \$10,000. BC Housing reviews the Imputed Rate of Return annually, and adjusts it periodically. See Appendix C for current and past rates.

To calculate the Imputed Income from assets:

- 1) Add up the value of all assets and record this amount on the Rent Form:
 - a) If the total is \$10,000 or less, there is no need to calculate income from assets.
 - b) If the total is greater than \$10,000, deduct \$10,000 (the asset exemption) to get the net value of the assets.
- 2) Multiply the net value of the assets by the imputed rate of return and divide by 12 to arrive at the monthly income from assets.

Example of Imputed Rate of Return

The resident has \$10,000 in a Tax-Free Savings Account and \$7,500 in Guaranteed Investment Certificates (GICs).			
Total assets from all sources:	\$17,500.00		
Less asset exemption	\$10,000.00		
Net Assets	= \$7,500.00		
Multiply by imputed rate of return	x 1%	(as of Oct 2012)	
Annual income from assets	= \$75.00		
Divide by 12 months	÷ 12		
Monthly income from assets	= \$6.25		

Real Monthly Income from Assets

If an asset produces a Real Monthly Income, such as a rental income from a property or a dividend from a stock or bond, use the higher of the Real Monthly Income or the Imputed Income on the asset, not both. Proof of the asset value and income generated by the asset are required (e.g., an **Income Tax Return**, investment statement, BC Property Assessment, or mortgage statements).

- 1) Determine the net amount of Real Monthly Income generated by the asset (for example, gross monthly rental income less the mortgage payment on the property).
- 2) Determine the net value of the asset (for example, assessed value less outstanding mortgage balance) and multiply it by the imputed rate of return. Divide this amount by 12 to arrive at the Imputed Income from the asset.
- 3) Use the higher of the Real Monthly Income or the Imputed Income:
 - a) If using the Real Monthly Income, include this amount in the income section of the Rent Form, and exclude the value of this asset from any other asset calculations.
 - **b)** If using the Imputed Income, add the value of this asset to any other assets and then calculate the Imputed Income on the total value of all assets.

Example of Real Monthly Income

The resident owns a \$300,000 home, with an outstanding mortgage balance of \$210,000 and a monthly mortgage payment of \$860. The property is currently rented for \$1,000 per month.

Real Monthly Income		
Monthly rental income	\$1,000	
Less mortgage payment	- \$860	
Monthly income	= \$140	
Vers	us	
Imputed Income		
Value of property	\$300,000	
Less outstanding mortgage balance	- \$210,000	
Less asset exemption	- \$10,000	
Net value of asset	= \$80,000	
Multiply by imputed rate of return	x 1%	(as of Oct 2012)
Annual income from asset	= \$800	
Divide by 12 months	÷ 12	
Monthly income from asset	= \$66.67	

The Real Monthly Income is greater than the Imputed Income. Therefore, the gross monthly income from this asset (\$140) is included as income on the Rent Form, and the value of this asset (\$300,000) is excluded when calculating the Imputed Income from any other assets.

If you have questions, please contact the Rent Calculation Help Desk for assistance.

Asset Disposal

Advise residents their TRC can be adjusted to a lower amount only once each year, based on a maximum decrease of \$10,000 in assets. Any amount of asset disposal over \$10,000 will not be included in the revised TRC, unless residents prove they have suffered a devaluation of a stock portfolio, or they have used the proceeds for personal benefit, such as purchasing a car or taking a holiday. Assets given as a gift to another family member do not count as an allowable decrease.

For example, if a resident declared \$200,000 of assets in one year and \$50,000 the next year, a maximum decrease of \$10,000 would be applied and the estimated value of the asset for the subsequent year would be \$190,000, unless proof is provided showing a stock portfolio devaluation or the decrease was for personal benefit.

Calculating Tenant Rent Contribution

The rent calculation for each family group is based on the source of income:

- > Charge family groups receiving any Income Assistance a Flat Rent based on family size
- Charge family groups with no Income Assistance the greater of 30 per cent of gross family group income, or Minimum Rent based on family size

Add the rent contribution for each family group together to obtain the Basic Rent Contribution for the household. Then adjust the Basic Rent Contribution for any heat allowance and/or other surcharges to obtain the TRC. When no heat allowance or surcharge applies, the TRC will equal the Basic Rent Contribution.

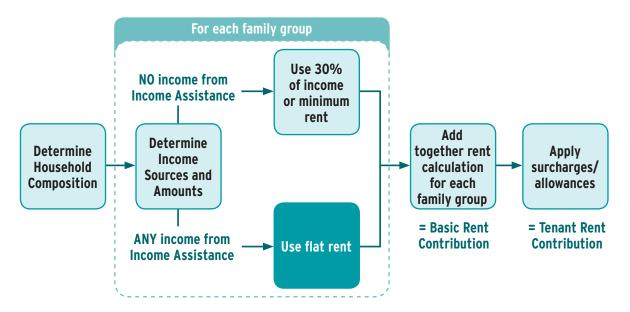
1) Perform the rent calculation for each family group

With Any Income Assistance

BC residents are entitled to a guaranteed minimum income through provincial government Income Assistance (BC Employment and Assistance program). Some households may earn some income and receive Income Assistance.

If a family group has received any Income Assistance, the rent calculation is equal to the Flat Rent based on family size (See Appendix B).

Note any other sources of income for these residents for the record, but you do not need to verify them.



Important note: The April 1, 2018 changes to the definition of full-time students impact the rent calculation when the parent(s) are in receipt of Income Assistance. If a family group has child(ren) age 19 to 24 who are full-time students, charge the Flat Rent for the family group based on the actual income assistance rate received as they will not receive any funding from Income Assistance for children over age 18.

Once the child turns age 25, they are considered their own family group and separate calculation needs to be completed.

Example of Households Receiving Income Assistance

Scenario	Household Composition	Family Size	Income Source	Flat Rent⁵	Basic Rent Contribution
Example 1 Single parent with three children, aged 10, 14 and 17	iti	4	Income Assistance	\$775	\$775
Example 2 Individual resident, aged 63	4	1	CPP/Income Assistance	\$445	\$445
Example 3 Two parents with two children, aged 15 and 20 (the 20-year-old	A	3	Income Assistance	\$725	\$1170
is not a full-time student)	B	1	Income Assistance	\$445	
Example 4 Two parents with four children, aged 3, 5, 8 and 19 (the 19-year- old is a full-time student)	ii Tii	6	Income Assistance/ Employment	\$870	\$870
Example 5 Single parent with one child, aged 2, and the resident's 73-year-old	A	2	Income Assistance	\$635	\$635
mother	B	1	Pension Income	30% of income or Minimum Rent	+ Rent Calculation B

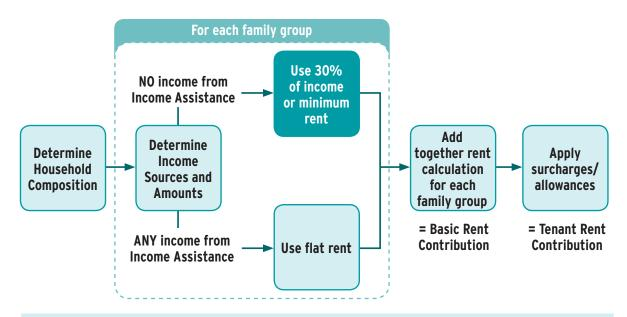
With No Income Assistance

When a family group does not receive Income Assistance, the rent calculation is equal to 30 per cent of gross monthly income or the Minimum Rent (See Appendix B) based on family size, whichever is greater.

The Minimum Rent is the least amount a family group will contribute towards rent and is based on family size. If 30 per cent of a family's gross monthly income is less than the Minimum Rent, the Minimum Rent applies.

⁵ See Appendix B for the Flat Rent table.

RENT CALCULATION GUIDE » CHAPTER 2: TENANT RENT CONTRIBUTION



Minimum Rent applies only to family groups where none of their income is from Income Assistance. However, an exception is made for Seasonal or Fluctuating Employment Income.

Employment Allowance

Each actively employed resident is eligible for an employment allowance of \$200 per month for each month that they attend work, to offset the costs of going to work. You deduct this allowance from the gross monthly income for each employed member of a household, before calculating 30 per cent of income.

If a working resident earns less than \$200 per month, the employment allowance matches their monthly income. For example, if someone earns \$180 per month, the employment allowance will be \$180.

If a resident receives employment income from more than one source, the maximum allowance per person remains \$200.

Residents with income from both El *and* employment are entitled to the Employment Allowance. However, residents receiving only El and *no* income from employment are not eligible.

For residents with seasonal or fluctuating employment, you calculate the monthly employment allowance by multiplying the monthly entitlement (up to \$200) by the number of months the resident was employed during the previous year, and then dividing by 12. In order to qualify for the employment allowance, residents with fluctuating employment must be ready to work (i.e., on call), but not laid off or collecting El.

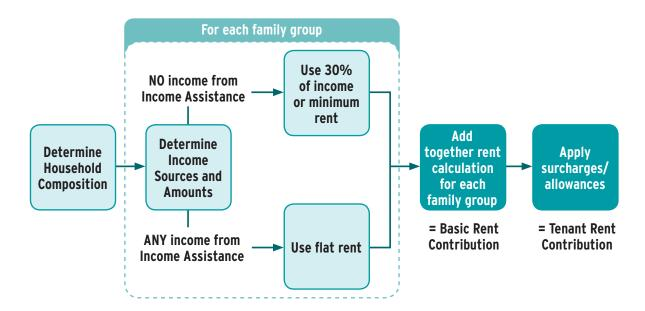
Perform the rent calculation:

- For each family group member, add the calculated monthly income from all sources and deduct the employment allowance, if applicable.
- 2) Add the gross monthly income of all family group members.
- **3)** Multiply by 30 per cent.
- **4)** Compare this amount to the corresponding Minimum Rent based on family group size, and use the higher amount.

Scenario	Household Composition	Family Size	Income Source	Rent Calculation [®]	Basic Rent Contribution
Example 1 Couple and two children, age 15 and 21 (the 21-year-	A	3	Employment	30% of total income or \$309, whichever is higher	30% of total income or \$309,
old is not a student)	old is not a	\$167	whichever is higher + \$167		
Example 2 Single parent with three children, ages 2, 4 and 15	itt	4	Employment	30% of total income or \$372, whichever is higher	30% of total income or \$372, whichever is higher
Example 3 Single parent with three children ages 6, 19 and 21 (the 21-year-old	A	3	Employment	30% of total income (including student's) or \$309, whichever is higher	30% of total income or \$309, whichever
is a full-time student and employed part-time; the 19-year-old is unemployed)	B	1	Income Assistance	\$445	is higher + \$445

Example of Households with Income from Employment and Other Sources

⁶ See Appendix B for the Minimum Rent Table



2) Calculate the Basic Rent Contribution for the entire household

Add together the rent calculation for each family group in the household.

3) Calculate the Tenant Rent Contribution

Adjust the Basic Rent Contribution for any applicable heat allowance and/or other surcharge.

Heat Allowance

In housing developments that bill each unit separately for heating and the household is responsible for paying their own heat, apply a heat allowance according to unit size, type of heat and location (including households receiving Income Assistance). Current Monthly Heat Allowance Rates are included in Appendix D.

Some programs cap rent at the market rent (see the Program Guide for details). In this case to be eligible for the heat allowance, 30 per cent of household income must be less than or equal to the market rent plus the heat allowance. For example:

A resident lives in a three-bedroom unit in Vancouver, where rent is capped at a market rate of \$1,200. The heat allowance for this unit is \$66. The market rent plus the heat allowance is equal to \$1,266. Therefore:

- If 30 per cent of income is less than or equal to \$1,266, the resident is eligible to receive the heat allowance
- If 30 per cent of income is greater than \$1,266, the resident is not eligible to receive the heat allowance

Surcharges

Some developments may have additional charges residents have to pay, such as parking, laundry, cable or utilities.

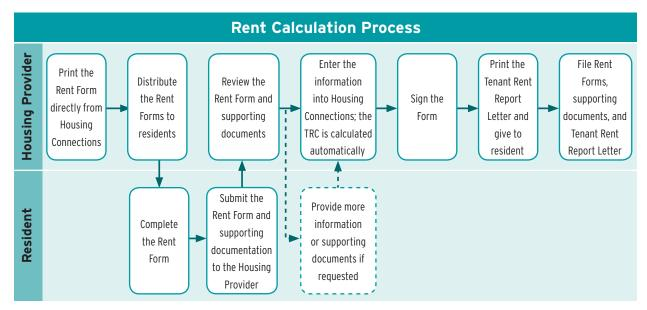
- **BC Housing Directly Managed Developments** If a resident in a BC Housing directly managed development is responsible for a surcharge, add this amount to the Basic Rent Contribution.
- > Non-profit and Co-op Buildings For non-profit and co-operatives, most surcharges are not included on the Rent Form, because they would reduce subsidy to the development. If you are unsure whether to include a surcharge on the form, please contact the Rent Calculation Help Desk.



Online Rent Calculation

Housing providers use the same TRC calculation outlined in chapter two for online rent calculation. The benefits of online rent calculation include:

- Greater efficiency and reduced paperwork: Housing providers print Rent Forms pre-populated with tenant names and building information, enter rent calculation data as soon as received, and do not need to send completed Rent Forms to BC Housing
- > Fewer rent calculation errors: The system applies many of the rent calculation rules, and errors are identified during the data entry process
- > Increased security of residents' personal information
- > Access to real-time resident rent and rent subsidy reports



The following diagram outlines the online rent calculation process:

Housing providers have to sign an Online Rent Calculation agreement before gaining access to the system, and each user receives training and signs a password agreement.

You are responsible for entering accurate information into the system in a timely manner, as this data will directly affect subsidy administration.

BC Housing will conduct random audits of rent calculations and may request additional information from to verify the accuracy of information entered in the system or to make revisions.

If you are interested in becoming an online rent calculation user, please contact the Rent Calculation Help Desk or your NPPM for more information.



BC Housing performs verification audits to ensure:

- > Resident incomes and assets are fully declared
- > Rent calculation guidelines are applied consistently
- > Residents are paying the correct TRC

Audit Selection

BC Housing uses two methods to select residents for a verification audit:

1) Random: BC Housing may randomly select a number of residents for audit.

2) Requests: If there is reason to believe a resident has not fully declared household income and/ or assets.

Generally, we will not conduct an audit for situations related to property management or under the jurisdiction of the Residential Tenancy Act. For example:

- > The resident is not compliant with the annual review process
- > There are undeclared residents living in the unit
- > The resident is over-housed
- > There is reason to believe the resident is engaging in illegal activities

You can address these situations through provisions in the tenancy agreement and the **Residential Tenancy Act**. See Chapter 5 – When Eligibility for Subsidy Ends for more information on noncompliance and over-housed situations, or the Resident Management Guide for more information on tenancy agreements, the Residential Tenancy Act, and ending a tenancy. If you are uncertain what steps to take, please contact your NPPM for assistance.

Requesting an Audit

To request an audit, please email audit@bchousing.org or call 604-433-1711 or 1-866-465-6873, and ask for the Internal Audit department.

For email requests, please include your name, contact information, reason for request, and the resident's name and address.



Each time you re-calculate a household's TRC, eligibility for subsidy is re-assessed. See When to Calculate Tenant Rent Contributions for information. Maintain written copies of all requests for information regarding ongoing eligibility.

The main reasons a resident may no longer be eligible for an RGI unit are:

- > A change in household composition, resulting in the resident being over-housed
- > A resident or adult household member is not compliant with the requirement to complete, sign and submit the Rent Form
- > A resident or adult household member is not compliant with the requirement to provide acceptable proof of income or assets
- > A resident or household member is not compliant with the requirement to provide adequate information on who is residing in the unit
- In certain cases, the household's income has changed and now exceeds the Housing Income Limits (HILs)

Residential Tenancy Act

Section 49.1 of the Residential Tenancy Act (RTA) states: "... a landlord may end the tenancy of a subsidized rental unit by giving notice to end the tenancy if the tenant or other occupant, as applicable, ceases to qualify for the rental unit."

This allows housing providers to end a tenancy in an RGI unit with a minimum of 60 days' notice, if the resident is no longer eligible for the subsidized unit. See the Resident Management Guide for more information on ending a tenancy.

When you issue a **Notice to End Tenancy** under Section 49.1 of the RTA, the resident is required to continue paying the current TRC, and BC Housing will continue to provide subsidy based on this amount until the tenancy ends. If the resident does not pay the TRC as required, the housing provider can issue a 10-day **Notice to End Tenancy**.

For developments with a mix of RGI and market units, you can elect to convert the RGI tenancy to a market tenancy when a resident is no longer eligible for an RGI unit. To make this change, issue a **Notice to End Tenancy** under Section 49.1 of the RTA and, at the same time, advise the resident they may enter into a new market tenancy for the unit.

Housing Co-ops

The RTA does not govern members living in housing cooperatives. If a co-op member no longer qualifies for an RGI unit, subsidy for that unit may be withdrawn, and the member required to pay the full market housing charge.

Over-housed

A household with too many bedrooms for the household size, based on the National Occupancy Standards, is over-housed. BC Housing will continue to provide subsidy to an over-housed resident who:

- > Has agreed to transfer to an appropriately sized unit, and
- > Is on an internal transfer list with the housing provider, or
- > Has applied for a transfer through The Housing Registry

You need to develop your own policies and procedures for over-housed tenants. If the policy allows an over-housed resident to remain in the unit while waiting to transfer, you must begin the process to transfer the resident to an appropriately sized unit. You can either put the resident on an internal transfer list (if there is an appropriately sized unit in your portfolio), and/or have the resident apply for a transfer through The Housing Registry.

For tenancies governed by the RTA, issue a **Notice to End Tenancy** according to Section 49.1 if an over-housed resident is not compliant with the requirement to transfer to a qualifying unit. See the **Resident Management Guide** for more information on over-housed situations.

Co-ops should withdraw subsidy if an over-housed member is not compliant with the requirement to transfer to a qualifying unit, but the member has the option of remaining in the unit and paying the market housing charge.

When Income Exceeds the Housing Income Limits

BC Housing does not require housing providers to end a tenancy if the household's income exceeds the Housing Income Limits (HILs). However, many housing providers have policies to end a tenancy for this reason.

If your policies do not require a household to vacate the unit if income exceeds the HILs, you have to continue calculating TRC based on gross household income. As a result, the household could be charged a TRC that is capped at, or exceeds, market rent, depending on the household income and housing program. Please refer to your operating agreement or contact your NPPM for more information.

Frequently Asked Questions

1) What happens if a resident's income increases?

CHAPTER

There is no immediate change and the TRC is not normally reviewed until the next scheduled review (annual or short-term).

2) What happens when children are living in the home of a relative who receives government assistance to care for them?

The Child in Home of a Relative (CIHR) program stopped accepting applications in March 2010. Since then, the Extended Family Program (EFP), delivered by the Ministry of Children and Family Development, provides financial assistance for children in the care of extended family. EFP assistance is excluded from income calculations.

For family groups with any income from Income Assistance, do not include children in the home of a relative when determining household composition. For example, a single mother living with a child of her own and her niece under the CIHR or EFP would be charged the Income Assistance Flat Rent for a family of two.

3) What should be done when children are temporarily absent?

If a child or children are not living in the unit because of a custody dispute, apprehension, or other temporary arrangements, a short-term review is required every six months. In the meantime, continue to calculate the TRC as if the children were in the unit.

At the six-month review, reevaluate the status of the children's living arrangements. If the resident is still actively working to have the children rejoin the household, another short-term review date can be set, but again, calculate the TRC as if the children were there.

See the Resident Management Guide for information on what to do if the children are not returning and the tenant is over-housed.

4) How do we calculate the TRC for a live-in building manager / caretaker in core need?

BC Housing will pay subsidy for a unit occupied by a building manager or caretaker who is in core need and meets the National Occupancy Standards. Calculate the TRC using the procedures in this guide, and BC Housing will pay subsidy for the difference between the TRC and full economic rent.

See the Financial Management Guide for information on how to set the market rent for caretakers not in core need.

5) What if the housing provider collects a lower rent for the caretaker/building manager?

Some providers collect a lower rent than the TRC or market rent, as part of the caretaker's employment contract. Regardless of the rent collected from the employee, the amount to report on the Rent Form is the:

- > Calculated TRC for caretakers in core need and eligible for subsidy, or
- > Established market rent for caretakers not eligible for a subsidy

Any subsidy for the caretaker's unit will be based on the TRC or established market rent, not the lower amount collected by the housing provider.

If you collect a lower amount than set out above, the difference is considered a taxable benefit and should be included as part of the maintenance salaries line item in the budget. See the Financial Management Guide for more information.

6) A resident receives a Band allowance. Is this money included as income?

Only a portion of the allowance is specifically for room and board; 50 per cent of this portion is recorded as income for calculating the TRC.

7) When should I contact my NPPM?

- > If you have any questions about your operating agreement
- > If your market rents change
- > If you require a change to your operating budget
- > If you want to change your Annual Review date

GLOSSARY

Allowance/Allowance for the Survivor (formerly Spousal Allowance) - See Old Age Security Pension below.

Annual Review - On a set date each year, housing providers review household income and household composition for all RGI residents and calculate the Tenant Rent Contribution for each unit.

Basic Rent Contribution - The total rent contribution for all family groups, before any adjustments for a heat allowance or other surcharges.

Dependent - A dependent for the purposes of rent calculation is:

- > A child, stepchild, adopted child, or legal ward under age 19, or
- > A child over 19 to 24 who has provided proof of attending school full time, and
- > Is unmarried or not in a common-law relationship

Economic Rent - The estimated amount it costs per unit per month to operate the development at a break-even level. The economic rent is set at the beginning of each fiscal year, and is used to determine the subsidy payable to non-profit or co-operative housing providers.

Family Group - Each family group consists of a resident and their spouse (married or common-law of the same or opposite sex) and/or their dependent(s)

Flat Rent - Applies to a family group receiving Income Assistance and is based on the IA shelter portion, less a pre-determined amount for telephone and domestic utilities.

Guaranteed Income Supplement- See Old Age Security Pension below.

Housing Provider - The organization responsible for providing or managing housing, which may be a non-profit society, a housing co-operative, a municipal corporation, or BC Housing.

Imputed Income from Assets - An estimated monthly income based on the net value of assets (value of the assets less the asset exemption), multiplied by the Imputed Rate of Return, divided by 12 months.

Imputed Rate of Return - When calculating income from assets, the Imputed Rate of Return is the estimated amount of income the assets can be expected to produce, and is based on the current Canada Savings Bond rate (see Appendix C for past and current interest rates).

Income Assistance - BC residents may be eligible to receive a guaranteed minimum income through the provincial government. Monthly payments have two components: support and shelter payments. The shelter payment is a variable amount, up to a maximum, to cover shelter costs such as rent and hydro. The support rate is based on:

- > The number of people in the household
- > Whether there are dependent children, seniors or people with disabilities in the family
- > Whether people are employable or not

Market Rent - Market rent is the monthly amount a unit could be rented for in the private market, based on an appraisal. In subsidized housing developments where market rents apply, people pay rents or housing charges that are slightly lower than or approach the cost of private market rental units.

Minimum Rent - Applies only to family groups with no Income Assistance, and is the least amount a family group will pay for rent based on family size. If 30 per cent of a family's gross monthly income is less than the Minimum Rent, the Minimum Rent applies.

Non-Profit Portfolio Manager - BC Housing staff who work with housing providers to address operational and financial questions related to affordable housing developments and residents. NPPMs can also coordinate or conduct building inspections and use this information to help providers develop maintenance plans, capital plans and long range financial forecasts.

Old Age Security - A part of Canada's retirement income system that provides benefits for anyone 65 or older who has been a resident of Canada for the last 10 years. OAS payments are a flat monthly rate and can be supplemented by the Guaranteed Income Supplement. Please see Service Canada's Overview of the Old Age Security Program for more information.

- Guaranteed Income Supplement A monthly benefit paid to eligible residents of Canada receiving a full or partial OAS pension, who have little or no other income
- Allowance A monthly benefit paid to seniors age 60 to 64, who have a spouse or common-law partner receiving the OAS and GIS pension
- Allowance for the Survivor A monthly benefit paid to the surviving spouse or common-law partner (age 60 to 64) of a deceased OAS/GIS pension recipient

Operating Agreement - The operating agreement is the contract that defines the roles and responsibilities of the housing provider and BC Housing. The agreement defines criteria for selecting residents, resident rent/housing charge contributions, rent reviews, budget and financial reporting requirements, rent subsidy payments, the process for transferring over or under-housed residents , record keeping requirements, the operational review process, minimum insurance and liability coverage, and the process for terminating an agreement. There are various types of agreements that may be in force, including "operating" (where the provider owns the development), "operator" (where the development is owned by PRHC and managed by a provider), support service agreements (some which are independent of specific developments), rent supplement agreements, leases and other types of agreements. More than one type of agreement may apply to a particular development, and underlying leases may also be in place. For simplicity, "operating agreement" is used generically to refer to agreements involving BC Housing.

Primary Resident - The resident who signed the tenancy or occupancy agreement for the unit, listed as the tenant on the Rent Form.

Rent-Geared-to-Income - Residents living in subsidized housing pay no more than a set percentage (usually 30 per cent) of gross household income toward the rent or housing charge; thus, rent is geared to income. BC Housing provides subsidies to make up the difference between the Tenant Rent Contribution and the actual cost of operating the units.

Real Monthly Income from Assets - The actual monthly income generated by an asset such as a rental property or investment that pays dividends.

Resident - A generic term used to refer to tenants living in non-profit housing developments, BC Housing directly managed units, rent supplement units in the private market, and members in co-op housing units.

Senior's Supplement - A provincial income supplement for seniors aged 65 or older who receive Old Age Security; this income differs from Income Assistance.

Short-term Review - A TRC review scheduled for any time before the regularly scheduled Annual Review. A short-term review may be required when a change in income is expected, the resident claims no income, or the resident is unable to provide all required documentation.

Spouse - A husband, wife, or common-law partner of either gender.

Tenant Rent Contribution - A contribution the household makes towards the economic rent of the unit up to a set percentage (usually 30 per cent) of income. The TRC amount will vary, depending on the number of people in the household and total household income.

APPENDIX

A. Online Links

Acts and Legislation

- Residential Tenancy Act
 - Section 49.1

Bank of Canada

- > Foreign Exchange Rates Daily
- > Foreign Exchange Rates Monthly and Annual Averages
- > 10 Year Currency Converter

BC Housing

- > Additional Housing Provider Kit Guides
 - Administration Guide
 - Financial Management Guide
 - Maintenance Guide
 - Program Guide
 - Resident Management Guide
 - Security, Safety & Emergency Preparedness Guide
- Business Income Calculation Worksheet (xls)
- Homeless Outreach Program (HOP)
- > Homes BC Change of Unit Designation Form
- > Housing Income Limits (HILs)
- > ILM Co-op Request to Transfer Subsidy Designation Form
- Independent Living BC (ILBC)
- > Notification of Tenancy/Membership Change Form (Change Form)
- > Rent Calculation Guide
- > Rental Assistance Program (RAP)
- > Sample Student Verification Form
- > Sample Tenancy Agreements
 - Non-Rent Geared to Income Tenancy Agreement
 - Rent Geared to Income Tenancy Agreement
- > Shelter Aid for Elderly Residents (SAFER) Program
- > The Housing Registry

Canada Mortgage and Housing Corporation (CMHC)

> National Occupancy Standard

Canada Revenue Agency

- > CPP Payroll Deduction Tables
- > Employers' Guide Taxable Benefits and Allowances

Family Maintenance Enforcement Program

Ministry of Children and Family Development

> Extended Family Program

Ministry of Social Development

> BC Employment and Assistance (Income Assistance)

Residential Tenancy Branch

- > Residential Tenancy Laws and Rules
- Residential Tenancy Act: A Guide for Landlords and Tenants
- Residential Tenancy Agreement (PDF)
- Residential Tenancy Forms

Service Canada

> Old Age Security Program

B. Flat and Minimum Rent Tables

Note: New Flat and Minimum Rents to be used for new tenancies and scheduled Annual Reviews with an effective date April 1, 2025, or later. For all calculations with an effective date prior to April 2025, use the April 2024 rates.

Effective April 2024			
Family Size	Flat Rent		
1	\$445		
2	\$635		
3	\$725		
4	\$775		
5	\$820		
6	\$870		
7	\$920		
8	\$965		
9	\$1,015		
10	\$1,065		
11	\$1,115		
12	\$1,160		

Income Assistance Flat Rent Table

Prior to March 31, 2024

Family Size	Flat Rent
1	\$320
2	\$510
3	\$600
4	\$650
5	\$695
6	\$745
7	\$795
8	\$840
9	\$890
10	\$940
11	\$990
12	\$1,035

Minimum Rent Table

Effective April 2025

Family Size	Minimum Rent
1	\$167
2	\$256
3	\$309
4	\$372
5	\$432
6	\$494
7	\$552
8	\$615
9	\$675
10	\$736
11	\$800
12	\$857

Effective April 2024 to March 2025

Family Size	Minimum Rent
1	\$161
2	\$247
3	\$299
4	\$359
5	\$417
6	\$477
7	\$533
8	\$594
9	\$652
10	\$711
11	\$773
12	\$828

C. Imputed Rate of Return

Effective Date	Rate
January 1, 2010 to Present	1%
August 1, 2008 to December 31, 2009	3%
August 1, 2004 to July 31, 2008	1%
October 1, 2000 to July 31, 2004	3%

D. Monthly Heat Allowance Rates – February 2014

(Use for rent calculations effective on or after February 1, 2014)

LOWER MAINLAND			
	Electricity	Gas	
Bachelor	19	n/a	
1 Bedroom	24	28	
2 Bedroom	36	44	
3 Bedroom	45	59	
4 Bedroom	53	74	
5 Bedroom	62	86	

SOUTHERN INTERIOR			
	Electricity	Gas	
Bachelor	21	n/a	
1 Bedroom	29	31	
2 Bedroom	42	48	
3 Bedroom	52	66	
4 Bedroom	61	82	
5 Bedroom	71	97	

NORTH COAST				
	Electricity	Gas		
Bachelor	20	n/a		
1 Bedroom	26	31		
2 Bedroom	37	48		
3 Bedroom	48	64		
4 Bedroom	56	78		
5 Bedroom	64	88		

VANCOUVER ISLAND							
Electricity Gas							
Bachelor	20	n/a					
1 Bedroom	26	30					
2 Bedroom	38	49					
3 Bedroom	49	66					
4 Bedroom	57	81					
5 Bedroom	67	94					

NORTHERN/CENTRAL INTERIOR							
Electricity Gas							
Bachelor	27	n/a					
1 Bedroom	37	41					
2 Bedroom	52	62					
3 Bedroom	68	84					
4 Bedroom	76	102					
5 Bedroom	89	104					

NOTES:

- Lower Mainland is bounded by Hope to the east, the U.S. border to the south, Georgia Strait to the west, and Powell River to the north.
- 2. Vancouver Island includes the Gulf Islands and other adjacent islands.
- 3. Southern and Northern/Central Interior is divided by a line running east-west, immediately north of Williams Lake.
- Interior North is bounded by a line north from Kitimat to Terrace and west to Prince Rupert and north of Williams Lake. Also included are the Queen Charlottes and other adjacent islands.

D. Monthly Heat Allowance Rates - (Effective 2007)

(Use for rent calculations effective BEFORE February 1, 2014)

LOWER MAINLAND							
	Gas						
Bachelor	16	n/a					
1 Bedroom	20	31					
2 Bedroom	30	49					
3 Bedroom	38	66					
4 Bedroom	45	82					
5 Bedroom	52	96					

SOUTHERN INTERIOR							
Electricity Gas							
Bachelor	22	n/a					
1 Bedroom	24	34					
2 Bedroom	35	53					
3 Bedroom	44	73					
4 Bedroom	51	91					
5 Bedroom	60	108					

NORTH COAST								
Electricity Gas								
Bachelor	17	n/a						
1 Bedroom	22	34						
2 Bedroom	31	53						
3 Bedroom	40	71						
4 Bedroom	47	87						
5 Bedroom	54	98						

VANCOUVER ISLAND							
	Gas						
Bachelor	17	n/a					
1 Bedroom	22	33					
2 Bedroom	32	54					
3 Bedroom	41	73					
4 Bedroom	48	90					
5 Bedroom	56	104					

NORTHERN/CENTRAL INTERIOR								
Electricity Gas								
Bachelor	23	n/a						
1 Bedroom	31	45						
2 Bedroom	44	69						
3 Bedroom	57	93						
4 Bedroom	64	113						
5 Bedroom	75	115						

NOTES:

- Lower Mainland is bounded by Hope to the east, the U.S. border to the south, Georgia Strait to the west, and Powell River to the north.
- 2. Vancouver Island includes the Gulf Islands and other adjacent islands.
- 3. Southern and Northern/Central Interior is divided by a line running east-west, immediately north of Williams Lake.
- Interior North is bounded by a line north from Kitimat to Terrace and west to Prince Rupert and north of Williams Lake. Also included are the Queen Charlottes and other adjacent islands.

E. Income Sources

This list identifies common income sources to include or exclude for rent calculation purposes. For income sources not identified below, please contact the Rent Calculation Help Desk.

Include as income:

- Income Assistance
- > Employment, including regular overtime, vacation pay and gratuities
- > Self-employment, including commission sales
- Seasonal employment
- > Employment Insurance and WorkSafe BC insurance
- > Training allowances
- > Income from the Resettlement Assistance Program
- Child support, and other benefits intended for the benefit of children (Post Adoption Allowance, etc.) (included for calculation with an effective date prior to April 2018)
- > Alimony and/or other ongoing support from family/friends/community
- Rental income from real estate or dividends from stocks or bonds, if the Real Monthly Income is greater than the Imputed Income from the Asset (See Income from Assets for more information)
- > Pension incomes including:
 - Old Age Security, Guaranteed Income Supplement, Allowance, and Allowance for the Survivor (formerly Spousal Allowance)
 - Senior's Supplement
 - Private pension plans including Registered Retirement Income Funds
 - Canada Pension Plan including retirement, disability, widows, etc. (CPP orphans and disability for child included for calculations with an effective date prior to April 1, 2018)
 - Foreign Pensions

Exclude as income:

- > Earning of dependent children aged 18 and under (regardless of student status)
- > Earnings of children age 19-24 who are full time students (Effective April 1, 2018)
- > Student loans, equalization payments, student grants and scholarships
- > Taxable benefits, including living out or travel allowances, medical coverage, uniform allowance, etc.
- SAFER and Rental Assistance Payments (residents living in subsidized housing are not eligible for SAFER or the Rental Assistance Program)
- Canada Child Tax Benefits, including the Canada Child Tax Benefit, Child Disability Benefit, BC Family Bonus, Universal Child Care Benefits and BC Earned Income Benefit
- Child support, and other benefits intended for the benefit of children (CPP orphans and disability for child, WorkSafe BC child benefits and Public Guardian and Trustee payment for children, Post Adoption Allowance, etc.) (excluded as of April 2018)

- BC Childcare Subsidy
- Income from foster parenting
- > Child in Home of Relative and Extended Family Program
- > Income from approved live-in care givers
- > GST and Income Tax rebates
- > War Veteran's Allowance and Disability Pension from Veteran's Affairs Canada

F. Asset Types

Please refer to the list of asset types below to determine if they should be included or excluded for rent calculation purposes. For asset types not identified below, please contact our Rent Calculation Help Desk.

Include as assets⁷:

- > Cash in bank or on hand
- > Tax-Free Savings Accounts
- > Equity in real estate (net of debt), stocks/bonds
- > Term deposits
- > Mutual funds
- Business equity (equity value in private incorporated company of cash, GICs, bonds, stocks or real estate held by a company)

Exclude as assets:

- > Vehicles
- > Personal effects; e.g., jewelry, furniture
- Registered Education Savings Plans, Registered Retirement Savings Plans, Registered Disability Savings Plans; if converted to a Registered Retirement Income Fund, the monthly income generated will be included as pension income
- > Trade and business tools essential to continue current employment; e.g., farm equipment
- Bursaries or scholarships from educational institutions for any household member who is currently a student
- Trust funds from settlements (Insurance Corporation of BC, insurance for injuries); monthly income generated by trust funds will be included as income
- > Trust fund with set monthly income (include as income)
- Asset Development Accounts (savings programs designed to help individuals achieve savings for future self-sufficiency); exclude these assets while the resident is participating in the asset development account program
- Assets derived from compensatory packages from government (e.g., Indian Residential School Settlements and Japanese Canadian Redress)

⁷ If any asset produces a Real Monthly Income, use the higher of the Real Monthly Income or the Imputed Income from the asset. See Income from Assets for details.

G. Rent Form

Step 1: The housing provider completes the sections highlighted below:

BC HOUSING	6		APPLI atation of the information re of rent subsidy funds in add	equeste	ed herein, in writi		, may result
INSTRUCTIONS ON F	REVERSE FORM F		S APPLICATION. PLEASE				
PART I: TENANT (OR COOP SHAREH)	DLDER) Show Surname, O	Given Name, Initial			BUSINESS PHONE N	0.	
ADDRESS: SUITE # (the "premises")	STREET		CITY		HOME PHONE NO.		
ADDRESS: SOILE # (the premises)	STREET				HOME PHONE NO.		
POSTAL CODE	BUILDING NAME				BUILDING NO.		
LANDLORD: SOCIETY/CO-OP NAME (IF			UNIT SIZE (CIRCLE NUMBER OF B	EDBOOM		FOR WHEELCHAIR	
			BACHELOR 1 (SINGLE)		OUBLE) 2	3 4	5
			TION AND DECLARATION				
FULL NAME(S)	BIRTH DATE	RELATIONSHIP	SOURCES OF INCOME	RESIDI	CURRENT GROSS		
Last/First/Initial	Day/Month/Year	TO TENANT	SOURCES OF INCOME		MONTHLY INCOM	E COMMENTS/C	LCULATION
		TENANT			\$		
						_	
PART III AGREE	MENT		TOTAL GROSS MONTHLY IN		\$		
We declare that the information pplication is true, correct and com			LESS EMPLOYMENT ALLOW (See reverse for				
We agree that BC Housing may a			NET INCOM		\$	_	
rovided in or with this Application pplication) at any time.	n (and any previous				•	_	
We acknowledge and agree that		CURRENT	VALUE OF ASSETS				
n the reverse of the Application f re material to the landlord's and		STOCKS / BONDS / TERM DEPOSITS		\$			
cceptance of the Application. We permit BC Housing to contact	anyone to obtain	CASH/ BANK	CASH/ BANK BALANCE				
report from any agency in order nformation provided.		REAL ESTAT	E HOLDINGS				
/We request and authorize: Canad	da Revenue Agency;	OTHER (SPE					
luman Resource Development Ca Affairs Canada, BC Ministry respor							
mployment and Assistance or the ind Assistance for Persons with D		TOTAL VALU	E OF ASSETS \$				
"income assistance") to give BC H ny of my/our relevant documents	lousing a copy of	LESS EXEMP	PTION	\$10,0	000		
led income tax return, and my/ou juaranteed Income Supplement, S	r application for	NET VALUE	OF ASSETS \$				
/idowed (Extended) Spouse's Allo			COME FROM ASSETS	в	\$		
ssistance.			NTHLY INCOME (A + B = C)	c	\$		
igned:			MPLETED BY BC HOUSING			v	
igned:			CALCULATION OF TENAN AND SUBSID	T REN			
igned:						_	
ate:			ECONOMIC REN	T 1	\$		
ART V PURPOSE OF FORM	1	30% OF C OI	R MINIMUM RENT 2	\$			
HECK (ONE): New Tenant // // // // // // // // // // // // //	Annual Review	+/- OTHER C	HARGES (REBATES) 3	\$			
CCUPANCY DATE (DAY / MONTH / YEA		TENANT REN (2 +/- 3 = 4)	T CONTRIBUTION (TRC)	\$			
CONTROL DATE (DAT / MONTH / TEA	****		NT MAXIMUM APPLIES?				
FFECTIVE FROM (DAY / MONTH / YEAF	?)		TER THE MARKET RENT) 5	\$			
		Tenant pay	s lesser of TRC or Market	Rent (if applicable)		
	Single (45-54) Senior (55+)		IDY (1 - (4 OR 5) = 6 It minus lesser of TRC or Marke	6 et Rent	\$ (negative in brackets	2	
NCOME REVIEWED BY (SOCIETY/CO-OP	REPRESENTATIVE)	APPROVED BY	(BC HOUSING)			DATE	
	HOUSING			,	DEEN. TENANT		FD
WHITE & YELLOW: BC	HOUSING	PINK: SOCI	ETY OR CO-OPERATIVE	(GREEN: TENANT	OR COOP MEMB	ER SUP-1

Step 2: The resident completes the sections highlighted below:

			tation of the inform of rent subsidy fund					
INSTRUCTIONS ON				PLEASE			FORE YOU BEC	SIN
PART I: TENANT (OR COOP SHARE	HOLDER) Show Surname, (Given Name, Initial			В	USINESS PHONE NO.		
ADDRESS: SUITE # (the "premises")	STREET		CITY		н	OME PHONE NO.		
POSTAL CODE	BUILDING NAME				В	UILDING NO.		
ANDLORD: SOCIETY/CO-OP NAME (II	F APPLICABLE)		UNIT SIZE (CIRCLE NUI BACHELOR 1 (MBER OF BE		MODIFIED FO	R WHEELCHAIR 3 4	5
							DDDECC	
FULL NAME(S)	BIRTH DATE	RELATIONSHIP	SOURCES OF		RESIDING	CURRENT GROSS	HOUSING PR	OVIDER/BCH
Last/First/Initial	Day/Month/Year	TO TENANT	SUCRESOF	INCOME		MONTHLY INCOME	COMMENTS/C	ALCULATION
		TENANT			\$	i	_	
							-	
							-	
							_	
							_	
PART III AGREI	EMENT		TOTAL GROSS MOI	NTHLY IN	соме \$; 		
I/We declare that the information given in this Application is true, correct and complete in all respects.			LESS EMPLOYMEN (See	T ALLOW				
/We agree that BC Housing may audit the information			NE	т ілсомі	E A \$;	_	
provided in or with this Applicati Application) at any time.	on (and any previous		VALUE OF ASSET	-			_	
/We acknowledge and agree that on the reverse of the Application								
are material to the landlord's and acceptance of the Application.		STOCKS / BO	INDS / TERM DEPOSI	TS	\$			
/We permit BC Housing to contac		CASH/ BANK BALANCE						
a report from any agency in orde information provided.	er to confirm	REAL ESTATE	REAL ESTATE HOLDINGS					
/We request and authorize: Can Human Resource Development C		OTHER (SPEC	CIFY)					
Affairs Canada, BC Ministry resp	onsible for B.C.	TOTAL VALUE	E OF ASSETS \$					
Employment and Assistance or t and Assistance for Persons with	Disabilities Acts	LESS EXEMP			\$10,00	•		
("income assistance") to give BC any of my/our relevant documen	ts, including: my last	LESS EXEMP	TION		\$10,00			
filed income tax return, and my/o Guaranteed Income Supplement,	Spouse Allowance,	NET VALUE C			L		_	
Widowed (Extended) Spouse's Al assistance.	lowance, and income		COME FROM ASSETS OF NET ASSETS DIVIDED		B \$;		
Signed:		TOTAL MON	NTHLY INCOME (A	+ B = C)	c \$;		
Signed:			MPLETED BY BC HC ALCULATION OF		T RENT		4	
Signed:								
Date:			ECONO	MIC RENT	1\$; 		
PART V PURPOSE OF FOR	M	30% OF C OF	R MINIMUM RENT	2	\$			
CHECK (ONE): New Tenant Other (Specify):	Annual Review	+/- OTHER C	HARGES (REBATES)	3	\$			
DCCUPANCY DATE (DAY / MONTH / Y	EAR)	TENANT REN (2 +/- 3 = 4)	IT CONTRIBUTION (T	RC) 4	\$			
EFFECTIVE FROM (DAY / MONTH / YE)	AR)		NT MAXIMUM APPLIE		\$			
		Tenant pays	s lesser of TRC or	Market F	Rent (if	applicable)		
	Single (45-54) Senior (55+)		DY (1 - (4 OR 5) = 6 t minus lesser of TRC		6 t Rent	egative in brackets)		
INCOME REVIEWED BY (SOCIETY/CO-C	OP REPRESENTATIVE)	APPROVED BY ((BC HOUSING)				DATE	

Step 3: The housing provider calculates the household's TRC. See sample calculations below:

		-	f rent subsidy funds in addi			
INSTRUCTIONS ON PART I: TENANT (OR COOP SHAREF			S APPLICATION. PLEASE	READ	BUSINESS PHONE NO.	ORE YOU BEGIN
Johnson, Betty K.	n/a					
ADDRESS: SUITE # (the "premises") $\#111$	street 4623 King	s Rd	Burnaby		номе рноле по. 604-444-44	444
POSTAL CODE V9Z 9Z9	BUILDING NAME Friendly 1	Manor			BUILDING NO. 0289	
LANDLORD: SOCIETY/CO-OP NAME (IF	APPLICABLE)	viunoi	UNIT SIZE (CIRCLE NUMBER OF BE	EDROOM		WHEELCHAIR
Friendly Housing S	5	DETERMINAT	BACHELOR (SINGLE)			3 4 5
LIST BELOV			Y INCOME OF ALL PERSONS F			HOUSING PROVIDER/BCH
Last/First/Initial	Day/Month/Year	TO TENANT	SOURCES OF INCOME		MONTHLY INCOME	COMMENTS/CALCULATION
Johnson, Betty K	01/01/1972	TENANT	OAS/GIS		\$ 1283.94	-
						-
						¢1000.07
						\$1283.94
						x 30%
PART III AGREE			TOTAL GROSS MONTHLY IN		\$ 1283.94	= \$385.18
/We declare that the information given in this Application is true, correct and complete in all respects. /We agree that BC Housing may audit the information orovided in or with this Application (and any previous			LESS EMPLOYMENT ALLOW (See reverse for o	ANCE details)	n/a	_ <u> </u>
		NET INCOME A \$ 1283.9			\$ 1283.94	Compare 30% of income to
Application) at any time. I/We acknowledge and agree that	t the agreement	CURRENT	VALUE OF ASSETS			min. rent for 1 person (\$167)
on the reverse of the Application are material to the landlord's and		STOCKS / BONDS / TERM DEPOSITS \$ n/		/a	and charge the higher of	
acceptance of the Application. I/We permit BC Housing to contac		CASH/ BANK BALANCE \$56		.95	the two.	
a report from any agency in orde information provided.	r to confirm	REAL ESTATE HOLDINGS n/		a		
I/We request and authorize: Cana Human Resource Development C	anada; Veteran's	OTHER (SPEC	CIFY)	n/	a	
Affairs Canada, BC Ministry respo Employment and Assistance or th	ne Employment	TOTAL VALUI	E OF ASSETS \$	\$56	.95	
and Assistance for Persons with I ("income assistance") to give BC any of my/our relevant document	Housing a copy of	LESS EXEMP	PTION	\$10,0	000	
filed income tax return, and my/o Guaranteed Income Supplement,	ur application for	NET VALUE C	OF ASSETS \$	\$0.0	00	
Widowed (Extended) Spouse's All assistance.			COME FROM ASSETS OF NET ASSETS DIVIDED BY 12)	В	\$ 0.00	
Signed:Betty Johnson	n	TOTAL MON	NTHLY INCOME (A + B = C)	с	\$ 1283.94	
Signed:			MPLETED BY BC HOUSING / ALCULATION OF TENANT			
Signed:			AND SUBSID	Y		
April 29	th, 2024		ECONOMIC RENT	1	\$ 800]
PART V PURPOSE OF FOR	м	30% OF <mark>C</mark> OF	R MINIMUM RENT 2	\$ 38	5	
CHECK (ONE):	Annual C	+/- OTHER C	HARGES (REBATES) 3	\$ 16		Heat Allowance
New Tenant Other (Specify):	Annual Review		IT CONTRIBUTION (TRC)		-	
occupancy date (day / month / year) 20/September/2008		(2 +/- 3 = 4)	4	\$ 36	9	
EFFECTIVE FROM (DAY / MONTH / YEA	.R)	MARKET RENT MAXIMUM APPLIES? (IF YES, ENTER THE MARKET RENT) 5 \$ No)		
25/May/20		Tenant pays	s lesser of TRC or Market F	Rent (i	if applicable)	
	Single (45-54) Senior (55+)		DY (1 - (4 OR 5) = 6 t minus lesser of TRC or Markel	<mark>6</mark> t Rent	\$ 431 (negative in brackets)	

			tation of the information re f rent subsidy funds in addi					
INSTRUCTIONS OF	N REVERSE FORM P	,	S APPLICATION. PLEASE					
PART I: TENANT (OR COOP SHAR Smith, Sandy W.	EHOLDER) Show Surname, G	iven Name, Initial			BUSINESS PHONE N	0.		
ADDRESS: SUITE # (the "premises")		CITY		HOME PHONE NO.				
420	4555 King	s Rd	Burnaby		604-222 BUILDING NO.	-33	33	
V9Z 9Z9	Friendly I	Manor			0289			
LANDLORD: SOCIETY/CO-OP NAME Friendly Housing			UNIT SIZE (CIRCLE NUMBER OF B BACHELOR 1 (SINGLE)		IS) MODIFIED I	-	HEELCHAIR	5
			ION AND DECLARATION	OF IN	СОМЕ		DESS	-
FULL NAME(S) Last/First/Initial	BIRTH DATE Day/Month/Year	RELATIONSHIP TO TENANT	SOURCES OF INCOME		CURRENT GROSS	5	HOUSING PROVI	
Smith, Sandy W.	01/01/1980	TENANT	Income Assistance		\$ n/a			
Smith, Lisa L.	01/03/2007	Daughter			<u> </u>			
Smith, David M.	06/08/2009	Son						
							Income	
							Assistance	
PART III AGRE	EMENT		TOTAL GROSS MONTHLY IN	СОМЕ	\$ n/a		Flat rent fo	r
	/We declare that the information given in this		LESS EMPLOYMENT ALLOW (See reverse for	/ANCE details)	n/a		family of th	nree
pplication is true, correct and complete in all respects. We agree that BC Housing may audit the information			NET INCOM	E A	\$ n/a		= \$725	
provided in or with this Application (and any previous Application) at any time.			ALUE OF ASSETS					
I/We acknowledge and agree th on the reverse of the Applicatio are material to the landlord's ar	n form part of and	STOCKS / BONDS / TERM DEPOSITS \$ 1		/a				
acceptance of the Application.		CASH/ BANK BALANCE n/		a				
I/We permit BC Housing to conta a report from any agency in orc information provided.		REAL ESTATE HOLDINGS n/		a				
I/We request and authorize: Car Human Resource Development		OTHER (SPECIFY)		n/	a			
Affairs Canada, BC Ministry res Employment and Assistance or	oonsible for B.C.	TOTAL VALUE	E OF ASSETS \$	n/	a			
and Assistance for Persons with ("income assistance") to give B	Disabilities Acts	LESS EXEMP	TION	\$10,0	0,000			
any of my/our relevant docume filed income tax return, and my	our application for	NET VALUE C	F ASSETS \$					
Guaranteed Income Supplemen Widowed (Extended) Spouse's A assistance.			COME FROM ASSETS OF NET ASSETS DIVIDED BY 12)	В	\$	_		
Signed:Sandy Smith	1		ITHLY INCOME (A + B = C)	с	\$ n/a			
Signed:Signed:		TO BE COM PART IV C	APLETED BY BC HOUSING / ALCULATION OF TENAN AND SUBSID	T REN	TY / CO-OP ONL T CONTRIBUTIO	Y DN		
June 16th, 2	024		ECONOMIC REN	т 1	\$ 1100			
PART V PURPOSE OF FO	RM	30% OF <mark>C</mark> OF	2 MINIMUM RENT 2	\$ 72	25			
	Annual Review	+/- OTHER CI	HARGES (REBATES) 3	\$ n/	a			
Other (Specify): OCCUPANCY DATE (DAY / MONTH /	YEAR)	TENANT REN (2 +/- 3 = 4)	T CONTRIBUTION (TRC)	\$ 72	25			
9/October/2018		MARKET REN	IT MAXIMUM APPLIES?	\$ N	0			
EFFECTIVE FROM (DAY / MONTH / YI $1/August/2024$	AR)		lesser of TRC or Market					
] Single (45-54)] Senior (55+)	RENT SUBSI	DY (1 - (4 OR 5) = 6 t minus lesser of TRC or Market	6	\$ 375)		
INCOME REVIEWED BY (SOCIETY/CO	OP REPRESENTATIVE)	APPROVED BY (BC HOUSING)				DATE	2024

BC HOUSIN	IG		APPLI tation of the information re f rent subsidy funds in addi	queste	d herein, in writing	
INSTRUCTIONS OF	N REVERSE FORM P	,	S APPLICATION. PLEASE			
PART I: TENANT (OR COOP SHART White, Jane L.	EHOLDER) Show Surname, G	iven Name, Initial			BUSINESS PHONE NO. 604-111-22	222
ADDRESS: SUITE # (the "premises")	street 1234 Main	St.	vancouver		номе рноле по. 604-222-1	111
POSTAL CODE V9Z 9Z9	BUILDING NAME Friendly 1	Manor			BUILDING NO. 0289	
LANDLORD: SOCIETY/CO-OP NAME (Friendly Housing			UNIT SIZE (CIRCLE NUMBER OF BI BACHELOR 1 (SINGLE)		\sim	WHEELCHAIR 3 4 5
			TION AND DECLARATION Y INCOME OF ALL PERSONS F	OF IN	СОМЕ	
FULL NAME(S) Last/First/Initial	BIRTH DATE Day/Month/Year	RELATIONSHIP TO TENANT	SOURCES OF INCOME	KESIDII	CURRENT GROSS	HOUSING PROVIDER/BCH COMMENTS/CALCULATION
White, Jane L.	01/01/1970	TENANT	Employment		\$ 842.83	Jane:
Smith, James L.	01/03/1999	Son	Income Assistance		n/a	Paid bi-weekly
						\$389.00 x 26
						= \$10,114
						/12
				-		= \$842.83 less employment
PART III AGRE			TOTAL GROSS MONTHLY IN		\$ 842.83	allowance (\$200)
I/We declare that the information Application is true, correct and co			LESS EMPLOYMENT ALLOW (See reverse for	ANCE details)	200	= \$642.83
I/We agree that BC Housing may provided in or with this Applicat			NET INCOM	E A	\$ 642.83	x 30%
Application) at any time. I/We acknowledge and agree th		CURRENT VALUE OF ASSETS			= \$192.85	
on the reverse of the Applicatio are material to the landlord's ar		STOCKS / BONDS / TERM DEPOSITS \$ 1		/a	Compare 30%	
acceptance of the Application. I/We permit BC Housing to conta		CASH/ BANK BALANCE		25.36	of income to min. rent for 1	
a report from any agency in ord information provided.		REAL ESTATE HOLDINGS		a	person (\$167) and charge	
I/We request and authorize: Car Human Resource Development Affairs Canada, BC Ministry resp	Canada; Veteran's	OTHER (SPEC	OTHER (SPECIFY)		a	the higher of the two.
Employment and Assistance or and Assistance for Persons with	the Employment	TOTAL VALUE	E OF ASSETS \$	n/	a	the two.
("income assistance") to give B any of my/our relevant docume	nts, including: my last	LESS EXEMP	TION	\$10,0		James:
filed income tax return, and my, Guaranteed Income Supplemen	t, Spouse Allowance,	NET VALUE C	DF ASSETS \$ COME FROM ASSETS	\$ 0.		Income
Widowed (Extended) Spouse's A assistance.	Allowance, and Income	(%	OF NET ASSETS DIVIDED BY 12)	В	\$ 0.00	assistance Flat
Signed: Jane White			THLY INCOME (A + B = C)		\$ 0.00	rent for single
Signed:			APLETED BY BC HOUSING / ALCULATION OF TENAN AND SUBSID	T REN		person = \$445
	1st, 2024		ECONOMIC RENT	r 1	\$ 1000]
PART V PURPOSE OF FOI	RM	30% OF <mark>C</mark> OF	R MINIMUM RENT 2	\$ 63	8	BRC:
] Annual Review	+/- OTHER CI	HARGES (REBATES) 3	\$ n/a	a	\$193 + \$445
Other (Specify): OCCUPANCY DATE (DAY / MONTH / YEAR)		TENANT REN (2 +/- 3 = 4)	IT CONTRIBUTION (TRC)	\$ 63	8	= \$638
1/September/202		MARKET REN	IT MAXIMUM APPLIES?	\$ No)	
effective from (day / month / ye 1/September/202			s lesser of TRC or Market I			
] Single (45-54)] Senior (55+)	RENT SUBSI	DY (1 - (4 OR 5) = 6 t minus lesser of TRC or Market	6	\$ 362 (negative in brackets)	
INCOME REVIEWED BY (SOCIETY/CO- Barry Grey	OP REPRESENTATIVE)	APPROVED BY (Jane I	вс ноusing) Buckley			August 14, 2024
WHITE & YELLOW: I	BC HOUSING		TY OR CO-OPERATIVE	C	GREEN: TENANT OF	

	6		ation of the information re	queste	ed herein, in writing c	
INSTRUCTIONS ON R	EVERSE FORM P		f rent subsidy funds in addi APPLICATION. PLEASE			
PART I: TENANT (OR COOP SHAREHO Top, Jane K.	DLDER) Show Surname, G	iven Name, Initial			BUSINESS PHONE NO.	
ADDRESS: SUITE # (the "premises")	STREET		CITY		HOME PHONE NO.	
205 POSTAL CODE	#4-1234 M BUILDING NAME	lain St.	Vancouver	Vancouver 604-555-66		666
V6K 2K2	Happy Vi	lla	r		0285	
LANDLORD: SOCIETY/CO-OP NAME (IF A Happy Villa Housin			UNIT SIZE (CIRCLE NUMBER OF B BACHELOR 1 (SINGLE)		IS) IMODIFIED FOR N	WHEELCHAIR
LIST BELOW			ION AND DECLARATION			DRESS
FULL NAME(S) Last/First/Initial	BIRTH DATE Day/Month/Year	RELATIONSHIP TO TENANT	SOURCES OF INCOME		CURRENT GROSS MONTHLY INCOME	HOUSING PROVIDER/BCH COMMENTS/CALCULATION
Top, Jane K.	01/01/1983	TENANT			\$	
Top, William L.	01/02/1982	Spouse	Seasonal Employment Employment Insurance		See comments	<u>William:</u>
Top, Shirley M.	02/03/2010	Daughter				Previous Year's
Top, Susan P.	02/03/2010	Daughter				income from
Top, Troy P.	03/04/2012	Son				ITR Employ: \$18,894
Top, Trevor A.	04/05/2016	Son				EI: \$8,125
PART III AGREEN	MENT		TOTAL GROSS MONTHLY IN	СОМЕ	\$See comments	- \$27,019
I/We declare that the information			LESS EMPLOYMENT ALLOW (See reverse for		See comments	Less employment
Application is true, correct and com I/We agree that BC Housing may au	udit the information		NET INCOM		\$See comments	allowance for 4 months:
provided in or with this Applicatior Application) at any time.	n (and any previous	CURRENT VALUE OF ASSETS			- \$800	
I/We acknowledge and agree that on the reverse of the Application f	orm part of and	STOCKS / BONDS / TERM DEPOSITS \$ 0			= \$26,219	
are material to the landlord's and BC Housing's acceptance of the Application. I/We permit BC Housing to contact anyone to obtain a report from any agency in order to confirm		CASH/ BANK		\$0		/12 months
				\$0		= \$2185
information provided. I/We request and authorize: Canad	la Revenue Agency:				x 30% = \$655.50	
Human Resource Development Car Affairs Canada, BC Ministry respor	nada; Veteran's				\$055.50	
Employment and Assistance or the and Assistance for Persons with Di		TOTAL VALUE OF ASSETS \$ \$ 0			T	
("income assistance") to give BC H any of my/our relevant documents	, including: my last	LESS EXEMP	TION	\$10,0	000	Compare 30%
filed income tax return, and my/ou Guaranteed Income Supplement, S	pouse Allowance,	NET VALUE O		\$0		of income to min. rent for 6
Widowed (Extended) Spouse's Allo assistance.	wance, and income	MONTHLY INCOME FROM ASSETS (% OF NET ASSETS DIVIDED BY 12) B \$ 0		\$0	people (\$494) and charge	
Signed: Jane K. Top		TOTAL MONTHLY INCOME (A + B = C) C \$See comm		\$See comments	the higher of the two.	
Signed: William L. Top	2		APLETED BY BC HOUSING / ALCULATION OF TENAN AND SUBSID	T REN		BRC: = \$656
Signed: Date:October 16th, 2024			ECONOMIC REN	г 1	\$ 1200	<u>BRC.</u> – \$050
PART V PURPOSE OF FORM		30% OF <mark>C</mark> OR	2 MINIMUM RENT 2	\$ 65	6	
CHECK (ONE): Review Tenant Annual Review Other (Specify):		+/- OTHER CI	HARGES (REBATES) 3	\$ 66	5	
OCCUPANCY DATE (DAY / MONTH / YEAR) 30/02/2019		TENANT RENT CONTRIBUTION (TRC) (2 +/- 3 = 4) 4 59		00		
EFFECTIVE FROM (DAY / MONTH / YEAR) 01/11/2024		MARKET RENT MAXIMUM APPLIES? (IF YES, ENTER THE MARKET RENT) 5				
CLIENT TYPE (CHECK ONE): X Family □ Single (45-54) □ Single (18-44) □ Senior (55+) □ Person with Disability		RENT SUBSI	t minus lesser of TRC or Market	6	if applicable) \$ 610 (negative in brackets)	
INCOME REVIEWED BY (SOCIETY/CO-OP Barry Grey	APPROVED BY (Jane H	BC HOUSING) Buckley			DATE lovember 16, 2024	
WHITE & YELLOW: BC HOUSING PINK: SOCIETY OR CO-OPERATIVE GREEN: TENANT OR COOP MEMBER						

H. Case Studies – Determining the Tenant Rent Contribution

Case Study #1

An 18-year-old full-time student named Jennifer is moving into a two-bedroom unit in Kelowna with her one-year-old daughter. Jennifer will be responsible for paying her own electric heating bill. She submits her Rent Form with all supporting documentation, including details of her student loans, student grant, child support payments through the Family Maintenance Enforcement Program, government child benefits, and employment income from her regular part-time job.

1) Determine Household Composition

Since Jennifer is the primary tenant and is a full-time student, proof of student status is not required. She and her daughter are considered to be a family group of two.

2) Determine Income Sources and Amounts

Income Source	Monthly Amount	Include/Exclude
Student Ioan	\$1950	Excluded
Student grant	\$200	Excluded
Employment income	\$450 bi-weekly	Included
Child support (FMEP)	\$300	Included
Canada Child Tax Credit and National Child Benefit Supplement	\$298.49	Excluded
Universal Child Care Benefit	\$100	Excluded
BC Childcare Subsidy	\$750	Excluded
Assets	Amount	Include/Exclude
Bank account balance	\$60.52	First \$10,000 Excluded

On her Rent Form, Jennifer has declared the following income sources and amounts:

Because Jennifer does not receive any income from Income Assistance, her TRC will be 30 per cent of income or the Minimum Rent. Her average gross monthly income for the rent calculation is as follows:

Employment Income:

Jennifer is employed part-time throughout the year, and earns \$450 bi-weekly. Her average monthly employment income is calculated as follows:

	\$ 450.00	
х	26	Payments
=	\$ 11,700.00	
÷	12	Months
=	\$ 975.00	
-	\$ 200.00	Employment allowance
=	\$ 775.00	

Child Support:

Jennifer receives regular child support payments through FMEP of \$300/month.

Gross Monthly Income:

	\$ 775.00	Employment income
+	\$ 300.00	Child support
=	\$ 1,075.00	

Jennifer's gross monthly income is \$1,075 per month.

3) Use 30 per cent of Income or Minimum Rent to Determine Basic Rent Contribution

	\$ 1,075.00
х	30%
=	\$ 322.50

Compare this amount to the Minimum Rent for a two-person household (\$256) and charge the greater of the two.

Jennifer's Basic Rent Contribution is \$323 per month.

4) Apply Surcharges/Allowances to Determine Tenant Rent Contribution

Jennifer is eligible for the BC heat allowance because she is responsible for paying her own electric heating bill. The electric heat allowance for a two-bedroom unit in the Southern Interior is \$35/month.

	\$ 322.50	Basic Rent Contribution
-	\$ 35.00	Heat allowance
=	\$ 287.50	TRC

Jennifer's TRC is \$287.50 per month.

Case Study #2

Joe is a taxi driver living in a four-bedroom townhouse in Vancouver with his wife, Anna, two daughters (ages 4 and 9), one son (age 6), and his mother, Barb. Anna provides daycare in their home, and Barb is a 74-year-old retired teacher. The family has to pay the natural gas heating for their unit.

Joe has been asked to submit a Rent Form and supporting documentation as part of the regular Annual Review. Since Joe and Anna are self-employed, they each submit their ITRs, NOAs, Statements of Business or Professional Activities, and bank statements. Barb submits her pension statements and bank statements.

1) Determine Household Composition

Joe, Anna, and their three children are considered one family group of five (family group #1).

Barb is in a separate family group of one (family group #2).

2) Determine Income Sources and Amounts

Income	Monthly Amount	Include/Exclude
Joe's self-employment income	\$1,538.30	Included
Anna's self-employment income	\$835	Included
Barb's RIF monthly Income	\$250	Included
Barb's teacher's pension	\$735	Included
Barb's CPP	\$837	Included
Barb's OAS/GIS	\$545 (OAS)	Included
Barb's RRIF	\$250	Included
Canada Child Tax Credit and National Child Benefit Supplement	\$854	Excluded
Universal Child Care Benefit	\$200	Excluded
Assets	Amount	Include/Exclude
Joe and Anna (RRSP)	\$20,000	Exclude
Joe and Anna (RESP)	\$22,000	Exclude
Barb (RRIF Fund)	\$33,000	Exclude as asset (monthly RRIF payment included as income)
Joe/Anna's Bank account balance	\$232.65	First \$10,000 Excluded
Barb's Bank account balance	\$102.85	First \$10,000 Excluded

Because neither family group receives Income Assistance, their TRC will be 30 per cent of household income or the Minimum Rent.

Family Group #1

Joe's Self-employment Income:

Using the Business Income Calculation Worksheet, Joe's gross monthly income works out to:

	\$ 1,538.30	
-	\$ 200.00	Employment allowance
=	\$ 1,338.30	

Anna's Self-employment Income:

Using the Business Income Calculation Worksheet, Anna's gross monthly income works out to:

	\$ 835.00	
-	\$ 200.00	Employment allowance
=	\$ 635.00	

Family Group #1's total gross monthly income (Joe's plus Anna's) is \$1,973.30

Family Group #2

Barb's Income:

Barb's bank statements show a monthly income of \$250 from her RRIF, and her pension statements indicate the following gross monthly amounts:

	\$ 735.00	Teacher's pension
+	\$ 837.00	CPP
+	\$ 545.00	OAS
+	\$ 250.00	RRIF
=	\$ 2,367.00	

Family Group #2's total gross monthly income is \$2,367.

3) Determine 30 per cent of income or Minimum Rent for each family group

Family Group #1

Total gross monthly income:

	\$ 1,973.30
х	30%
=	\$ 591.99

Compare this to the Minimum Rent for a five-person household (\$432), and charge the higher of the two.

Family Group #1's rent contribution is \$592

Family Group #2

Total gross monthly income:

	\$ 2,367.00
х	30%
=	\$ 710.10

Compare this to the Minimum Rent for a one-person household (\$167), and charge the higher of the

two. Family Group #2's rent contribution is \$710.10

4) Add the rent contributions for each family group to determine the Basic Rent Contribution

	\$ 592.00	Family group #1 rent contribution
+	\$ 710.00	Family group #2 rent contribution
=	\$ 1,302.00	Basic Rent Contribution

The household's Basic Rent Contribution is \$1,302

5) Apply surcharges/allowances to determine Tenant Rent Contribution

Joe is eligible for the BC heat allowance because he pays his own natural gas heating bill. The natural gas heat allowance for a four-bedroom unit in Lower Mainland is \$82/month.

	\$ 1,302.00	Basic Rent Contribution
-	\$ 82.00	Heat allowance
=	\$ 1,220.00	Tenant Rent Contribution

The household's TRC is \$1,220 per month.