

British Columbia's Monthly New Homes Registry Report

August 2016 Issue

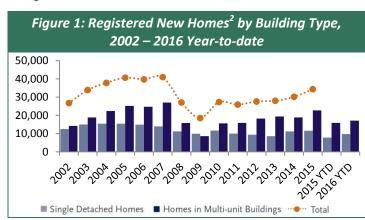
LEADING HOUSING MARKET INDICATOR FOR BRITISH COLUMBIA

Registered new homes data are a leading indicator of housing and economic¹ activity in British Columbia. The *Monthly New Homes Registry Report* provides information on registered new homes by building type, building size and location, and is intended for use by the residential construction industry, real estate community and researchers.

Highlights

- In the first eight months of 2016, 26,834 new homes were registered² in BC, up by 13.1% from the same period in 2015, driven by an increase in both multi-unit homes (+7.5%)³ and single detached homes (+24.8%)⁴.
- Registered new homes in August included 1,425 single detached homes and 3,242 homes in multi-unit buildings. This month, 24.3% of registered multi-unit homes were rental. Compared to the same month in 2015, the number of registered new homes increased by 30.4%. Between July and August in 2016, there was an increase in single detached homes (+2.6%) and multi-unit homes (+104.3%).
- Using a trend analysis with moving averages⁵, there were 3,927 new registered homes in August 2016, trending at an increase of 17.3% from July 2016 for all new homes, including an increase of 25.8% in multi-unit homes³ and an increase of 6.4% in single detached homes.
- Metro Vancouver accounted for 72.6% of all new homes registered in BC in August 2016.
- Burnaby, Vancouver, and Surrey were the three cities with the highest number of new homes registered this month.
 The majority of new homes in Burnaby, New Westminster, Langford, Penticton, Westbank, Surrey, Vancouver, Langley⁶, Abbotsford, Nanaimo, Lake Country, and Duncan were in multi-unit buildings.

- There were 188 proposed new multi-unit buildings³ in the province in August 2016. The majority of these buildings were buildings of 5 to 50 dwelling units (34.6%) and duplexes (25.5%). The largest building of 466 dwelling units was proposed to be built in Burnaby.
- In August, 788 homes in multi-unit rental buildings qualified for exemptions from home warranty insurance. So far in 2016, 3,122 rental units have been registered, up 12.0% from the same period in 2015. More than 10 rental units were proposed in Vancouver, Kelowna, Port Coquitlam, Surrey, New Westminster, Langley⁶, Penticton, North Vancouver⁶, Victoria, Squamish, Chilliwack, Saanich, Nanaimo, Pemberton, Langford, Abbotsford, Port Alberni, and Cranbrook.



COLUMBIA



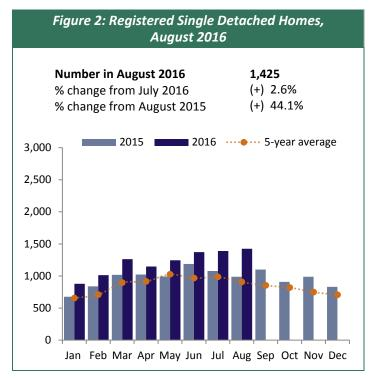
¹Bank of Canada, 2016. New Housing Registrations as a Leading Indicator of the BC Economy. Document is available here.

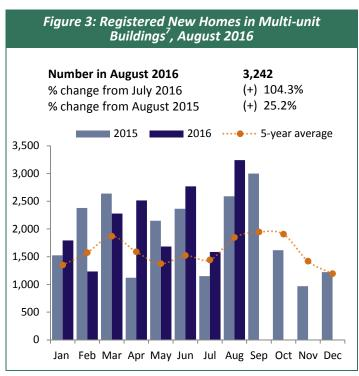
² As of August 2016, calculations of "registered new homes" include homes in rental buildings.

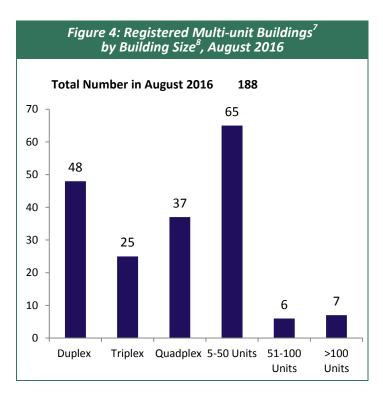
³ As of August 2016, calculations of "registered new homes in multi-unit buildings" include new homes in multi-unit buildings (two or more dwelling units) enrolled with home warranty insurance, and new homes in multi-unit rental buildings which are exempt from home warranty insurance.

⁴ "Registered new single detached homes" refers to new single detached homes enrolled with home warranty insurance or with Owner Builder Authorizations issued by the Registrar of Builder Licensing.
⁵ The trend analysis with moving average is based on a three-month moving average of the monthly new

home registration data. Data are not seasonally adjusted. 6 Langley includes the City of Langley and the Township of Langley, while North Vancouver includes the







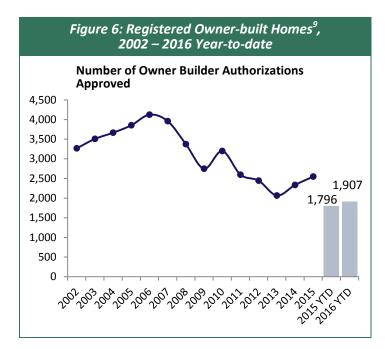
Buildings ⁷ by Size and Location, August 2016					
Building Size ⁸	City				
466	Burnaby				
426	Burnaby				
296	Burnaby				
187	New Westminster				
186	Burnaby				
146	Surrey				
135	Vancouver				
73	Vancouver				
71	Vancouver				
70	Langley				

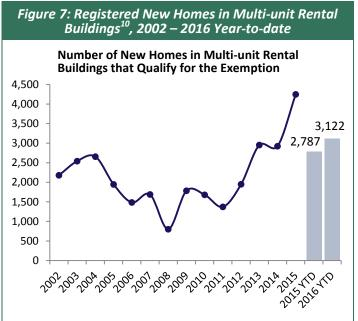
Figure 5: Top 10 Largest Registered Multi-unit

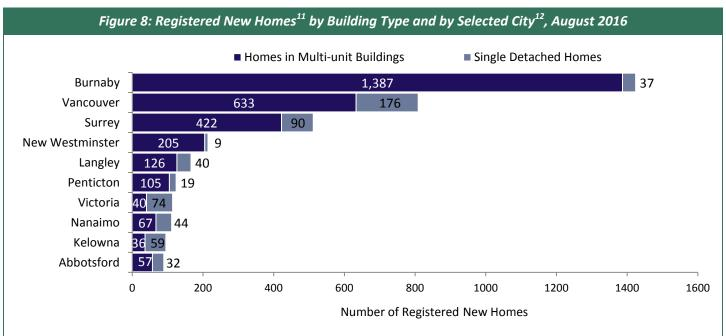
⁷ As of August 2016, calculations of "registered new homes in multi-unit buildings" include new homes in multi-unit buildings (two or more dwelling units) enrolled with home warranty insurance, and new homes in multi-unit rental buildings which are exempt from home warranty insurance.

⁸ Building size is measured by number of dwelling units, which is equivalent to new homes.

Monthly New Homes Registry Report



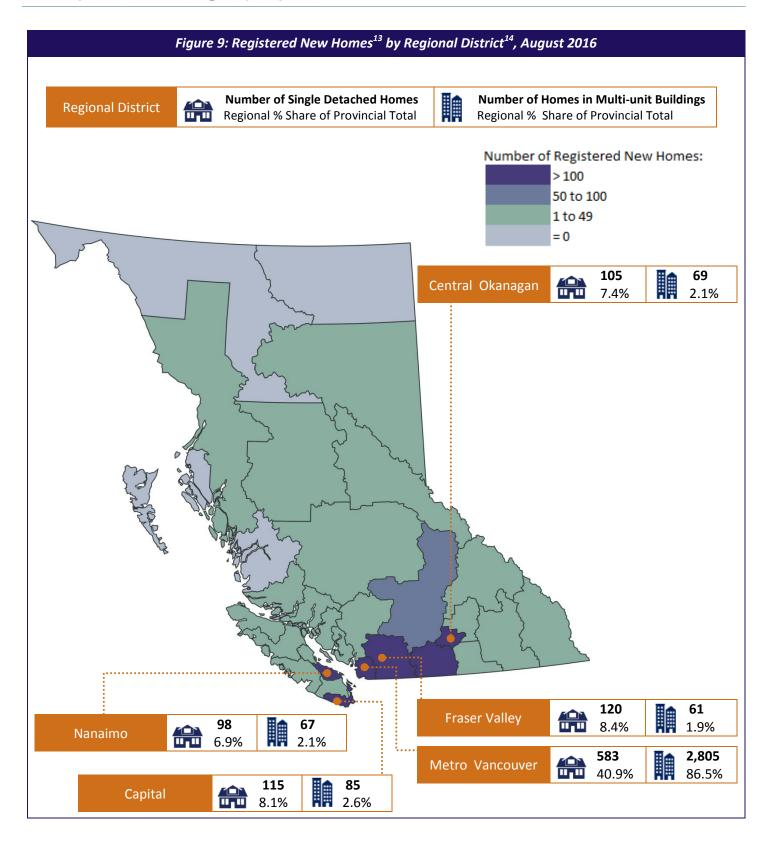




⁹ "Registered owner-built homes" refers to Owner Builder Authorizations issued by the Registrar of Builder Licensing. Individuals building a single home for their own personal use and who directly manage the construction of the new home may obtain an Owner Builder Authorization and be exempt from licensing and home warranty insurance.

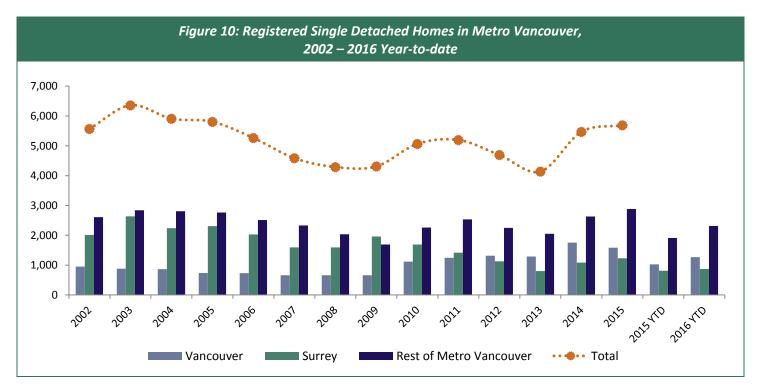
¹⁰ "Registered new homes in multi-unit rental buildings" refers to new homes in multi-unit buildings that qualify for exemption from home warranty insurance. These exempted homes must be constructed for rental purposes, including social housing, and have a restrictive covenant registered on title restricting the sale of any dwelling unit for a 10-year period.

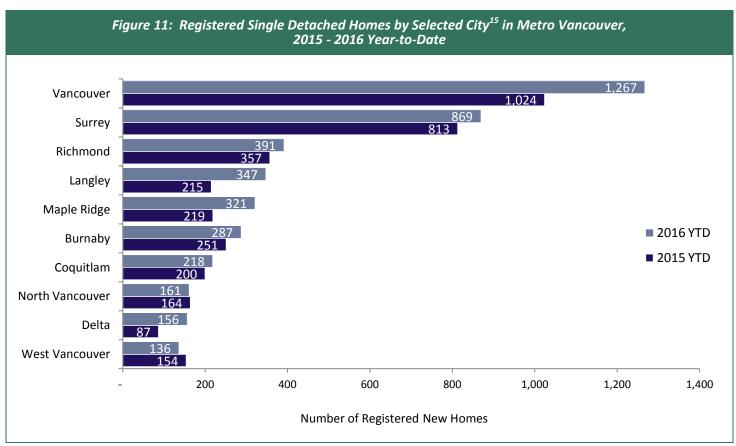
¹¹ As of August 2016, calculations of "registered new homes" and "registered new homes in multi-unit buildings" include new homes in multi-unit rental buildings. ¹² Selected cities are the 10 cities that had the highest numbers of registered new homes in the reference month. In this report, Langley includes the City of Langley and the Township of Langley.



¹³ As of August 2016, calculations of "registered new homes" and "registered new homes in multi-unit buildings" include new homes in multi-unit rental buildings.

¹⁴ The five regional districts with the highest numbers of registered new homes in the reference month.





¹⁵ Selected cities are the 10 cities that had the highest numbers of registered single detached homes in Metro Vancouver in 2016.

Data Tables

Table 1: Registered New Homes, 2002 to 2016 Year-to-date					
	Registered New Single Detac	hed Homes ¹⁶	Registered New Homes in Multi-unit Buildings ¹⁷		
Calendar Year	Single Detached Homes Enrolled with Home Warranty Insurance	Owner Builder Authorizations ¹⁸	Enrolled New Homes in Multi- unit Buildings	Rentals Exempted ¹⁹	
2002	9,179	3,268	12,075	2,178	
2003	11,498	3,508	16,338	2,539	
2004	11,747	3,666	19,732	2,654	
2005	11,619	3,854	23,211	1,945	
2006	10,838	4,124	23,263	1,484	
2007	9,993	3,959	25,334	1,688	
2008	7,855	3,373	15,017	799	
2009	7,166	2,749	6,827	1,783	
2010	8,439	3,199	13,980	1,679	
2011	7,417	2,596	14,512	1,371	
2012	6,924	2,445	16,288	1,948	
2013	6,550	2,067	16,431	2,951	
2014	8,952	2,335	15,979	2,921	
2015	9,077	2,549	18,477	4,246	
2015 Jan – Aug	6,005	1,796	13,128	2,787	
2016 Jan – Aug	7,825	1,907	13,980	3,122	

Month	Registere	2: Registered New Homes, 2015 to 2016 Year Registered New Single Detached Homes ¹⁶			Registered New Homes in Multi-unit Buildings		
	2016	2015	5-year Average ²⁰	2016	2015	5-year Average ²⁰	
Jan	879	676	655	1,793	1,524	1,349	
Feb	1,013	839	708	1,235	2,378	1,573	
Mar	1,262	1,018	895	2,278	2,639	1,869	
Apr	1,147	1,022	915	2,515	1,122	1,588	
May	1,246	992	1,025	1,684	2,147	1,374	
Jun	1,371	1,188	967	2,768	2,365	1,522	
Jul	1,389	1,077	985	1,587	1,151	1,441	
Aug	1,425	989	906	3,242	2,589	1,847	
Sep		1,100	853		2,999	1,946	
Oct		907	819		1,618	1,906	
Nov		988	748		968	1,418	
Dec		830	705		1,223	1,193	

¹⁶ "Registered new single detached homes" refers to new single detached homes enrolled with home warranty insurance or with Owner Builder Authorizations issued by the Registrar of Builder Licensing.

| 6

¹⁷ As of August 2016, calculations of "registered new homes in multi-unit buildings" include new homes in multi-unit buildings (two or more dwelling units) enrolled with home warranty insurance, and new homes in multi-unit rental buildings which are exempt from home warranty insurance.

¹⁸ "Owner Builder Authorizations" refers to Owner Builder Authorizations issued by the Registrar of Builder Licensing. Individuals building a single home for their own personal use and who directly manage the construction of the new home may obtain an Owner Builder Authorization and be exempt from licensing and home warranty insurance.

¹⁹ "Rentals exempted" refers to new homes in multi-unit rental buildings that qualify for exemption from home warranty insurance. These exempted homes must be constructed for rental purposes, including social housing, and have a restrictive covenant registered on title restricting the sale of any dwelling unit for a 10-year period.

¹⁰ In this report, the five year average is the average of the most recently completed five years.

Table 3: Registered New Homes ²¹ by Regional District, August 2016							
Regional District	Registered New Single Detached Homes ²²		Registered New Homes in Multi-unit Buildings ²³		Total		
	Number of Homes	Regional % Share of Provincial Total	Number of Homes	Regional % Share of Provincial Total	Number of Homes	Regional % Share of Provincial Total	
Alberni-Clayoquot	20	1.4%	0	0.0%	20	0.4%	
Bulkley-Nechako	7	0.5%	0	0.0%	7	0.1%	
Capital	115	8.1%	85	2.6%	200	4.3%	
Cariboo	11	0.8%	0	0.0%	11	0.2%	
Central Coast	0	0.0%	0	0.0%	0	0.0%	
Central Kootenay	11	0.8%	0	0.0%	11	0.2%	
Central Okanagan	105	7.4%	69	2.1%	174	3.7%	
Columbia-Shuswap	31	2.2%	0	0.0%	31	0.7%	
Comox Valley	33	2.3%	16	0.5%	49	1.0%	
Cowichan Valley	38	2.7%	11	0.3%	49	1.0%	
East Kootenay	19	1.3%	3	0.1%	22	0.5%	
Fraser Valley	120	8.4%	61	1.9%	181	3.9%	
Fraser-Fort George	18	1.3%	2	0.1%	20	0.4%	
Kitimat-Stikine	4	0.3%	0	0.0%	4	0.1%	
Kootenay-Boundary	10	0.7%	2	0.1%	12	0.3%	
Metro Vancouver	583	40.9%	2,805	86.5%	3,388	72.6%	
Mount Waddington	1	0.1%	0	0.0%	1	0.0%	
Nanaimo	98	6.9%	67	2.1%	165	3.5%	
North Okanagan	28	2.0%	2	0.1%	30	0.6%	
Northern Rockies	0	0.0%	0	0.0%	0	0.0%	
Okanagan-Similkameen	38	2.7%	105	3.2%	143	3.1%	
Peace River	8	0.6%	2	0.1%	10	0.2%	
Powell River	2	0.1%	0	0.0%	2	0.0%	
Skeena-Queen Charlotte	0	0.0%	0	0.0%	0	0.0%	
Squamish-Lillooet	25	1.8%	0	0.0%	25	0.5%	
Stikine	0	0.0%	0	0.0%	0	0.0%	
Strathcona	13	0.9%	0	0.0%	13	0.3%	
Sunshine Coast	25	1.8%	0	0.0%	25	0.5%	
Thompson-Nicola	62	4.4%	12	0.4%	74	1.6%	
Total	1,425	100.0%	3,242	100.0%	4,667	100.0%	

²¹ As of August 2016, calculations of "registered new homes" include new homes in multi-unit rental buildings. ²² "Registered new single detached homes" refers to new single detached homes enrolled with home warranty insurance or with Owner Builder Authorizations issued

by the Registrar of Builder Licensing.

23 As of August 2016, calculations of "registered new homes in multi-unit buildings" include new homes in multi-unit buildings (two or more dwelling units) enrolled with home warranty insurance, and new homes in multi-unit rental buildings which are exempt from home warranty insurance.

Monthly New Homes Registry Report

Background and Methodology

BC Housing is responsible for the administration of the *Homeowner Protection Act*, with a mandate to help bring about improvements in the quality of residential construction and increase consumer protection for buyers of new homes in British Columbia (BC). Under the Act, all new homes in the province must be registered with BC Housing. The registration of new homes in the public registry must occur prior to the issuance of building permits and housing starts. The new homes registry data measures residential construction activities at the beginning of a project before construction commences. Therefore, information in the Monthly New Homes Registry Report is a leading indicator of housing activity in BC.

New home registration data is collected from Licensed Residential Builders and owner builders through the New Home Registration forms and Owner Builder Authorization applications. Over time, some minor adjustments may be made to the new home registration data as registrations are withdrawn or cancelled from home warranty insurance.

This report provides information on registered new homes by building type, building size, and building location. Figures for registered new homes include both multi-unit and single detached new homes enrolled with home warranty insurance and Owner Builder Authorizations. Calculations for homes in rental buildings have been presented separately. CSA-approved manufactured homes (mobile homes and factory-built homes), floating homes, non-stratified hotels, motels, dormitories and care facilities are excluded from the definition of new home.

Geographical terms in this publication are based on Statistics Canada's 2006 Census area. In February 2009, the regional district of Comox-Strathcona was replaced by two successor regional districts, Comox Valley and Strathcona.

In collaboration with BC Housing, the Bank of Canada conducted a study to assess whether or not new home registration data can be used as a leading indicator for economic activity in BC. Study findings reveal that quarterly increases in new registrations for single detached homes have statistically significant predictive content for growth in real Gross Domestic Product (GDP) over the next one to three quarters, providing stronger signals compared to housing starts and building permits over this forecast horizon. To view the report, go to the Staff Discussion Papers section on the Bank of Canada's website: http://www.bankofcanada.ca/wp-content/uploads/2016/02/sdp2016-3.pdf

Click http://www.hpo.bc.ca/statistical-reports to view Monthly New Home Registry Report



The Monthly New Homes Registry Report is published by the Homeowner Protection Office.

Homeowner Protection Office Branch of BC Housing Toll-free: 1 800 407 7757 Email: hpo@hpo.bc.ca www.hpo.bc.ca

The Homeowner Protection Office is a branch of BC Housing, a Crown agency of the Ministry of Energy and Mines and Ministry Responsible for Housing.